

Agenda The Township of Cavan Monaghan Special Council Meeting

Thursday, January 9, 2025 5:00 p.m.

Members in attendance are asked to please turn off all electronic devices during the Council Meeting. Any special needs requirements pertaining to accessibility may be directed to the Clerk's Office prior to the meeting. A link to the livestreaming is available at www.cavanmonaghan.net. Council Members may be participating remotely.

Pages

- 1. Call to Order
- 2. Land Acknowledgement

We respectfully acknowledge that the Township of Cavan Monaghan is located on the Treaty 20 Michi Saagiig territory, in the traditional territory of the Michi Saagiig Anishnaabeg. We offer our gratitude to First Nations for their care for and teachings about these lands. May we honour these teachings.

- 3. Approval of the Agenda
- 4. Disclosure of Pecuniary Interest and the General Nature Thereof
- 5. Closed Session
- 6. Report
 - 6.1 Report Finance 2025-01 2nd Draft 2025 Budget Presentation

3 - 85

- 7. Public Meeting
 - 7.1 Resolution to open the meeting for public input
 - 7.2 Members of the public wishing to speak
 - 7.3 Resolution to close the meeting for public input
- 8. Confirming By-law
 - 8.1 By-law No. 2025-02 being a by-law to confirm the proceedings of the special meeting held January 9, 2025 at 5:00 p.m.

9. Adjournment



Special Council Meeting Finance Report 2025-01

2nd Draft 2025 Budget Presentation

Overview

This 2nd draft budget will require a consolidated 4.99% municipal residential tax levy increase to fund the proposed 2025 Operating & Capital budgets. The two public budget presentations on January 9, 2025, will provide further discussion and direction for Council, along with an opportunity for public comment during the Special Budget meeting at 5:00 p.m.

This budget does not change the municipality's current service levels. 2024 Actuals include all expenditures up to **October 31, 2024**

The 2024 surplus is currently estimated at \$250,000 pending year-end and reconciliations. Which will be applied to the 2025 budget





The budget committee consists of the Mayor, the Chief Administrative Officer, and the Director of Finance. Management and senior staff submitted initial budget estimates, which were revised through discussions within the budget committee.

This 2nd budget meeting presents an additional opportunity for Council to engage in discussions, offer input, and implement further modifications to the budget.

- Staff continued to reduce budget expenditures.
- Review was conducted to ensure all remaining unspent funds from the Ontario Community Infrastructure Fund (OCIF) are fully utilized for eligible capital projects.

Approximately every 1% municipal residential tax rate increase equals an additional \$117,100 in revenue towards the Operating & Capital budgets.



Budget Basics

The budget is a blueprint that defines how resources are collected and allocated.

The overall budget comprises two main components; the **Operating** Budget and the **Capital** Budget.

Council has flexibility for reallocating or reprioritizing funds between programs and services

The financial realities of limiting tax increases to residents and maintain the current level of services that are
required to manage a municipality.

Balanced Budget

The municipality must maintain a balanced operating budget.

The Municipal Act prohibits the municipality from running a deficit on operating expenditures.

The municipality can only borrow funds and incur debt for the Capital Budget in accordance with the Annual Repayment Limit (ARL).



Budget Process Summary / Key Steps

Guidelines and Priorities derived from several key documents including Long Term Capital Financial Plans, Strategic Plan and Asset Management Plan.

	A f	ive step pr	ocess	
1 Develop budget guidelines and priorities	2 Set budget timetable	3 Develop draft budget	4 Present draft budget to City Council for consideration	5 Review and approve final budget

- Summer (June) budget schedule presented to Council for approval,
- Summer/Fall (August-September) estimated budget figures are submitted by the Management team,
- Fall (September-mid November) the preliminary budget is reviewed by the CAO, Director of Finance, Mayor and discussed with management through a series of budget committee meetings,
- Fall (end of November) the 1st Draft Budget is presented to Council for information and opportunity for discussion,
- Winter (December) individual meetings available for members of Council to ask additional questions or for clarification with the Director of Finance and the CAO, where applicable,
- Late Winter (January) the 2nd Draft and Final Budgets are presented to Council including any amendments from direction and/or motions of Council following special council meetings and further budget reviews.



ONTARIO'S PROPERTY ASSESSMENT AND TAXATION SYSTEM

Property assessments are determined

> Assessments are shared with municipalities

Municipalities determine investments required to build thriving communities



Government of Ontario

Establishes the province's assessment and taxation laws and determines education tax rates.



MPAC

Determines property assessments for all properties in Ontario.



Municipalities

Determine revenue requirements, set municipal tax rates and collect property taxes to pay for municipal services.*



Property owners

Pay property taxes which pay for services in the community. You also pay education taxes that help fund elementary and secondary schools in Ontario.



Your 2024 Final Tax Levy includes three levy components:

- 1. Municipal (58%)
- 2. County (30%)
- 3. Education (12%)

Understanding the Total Tax Rate

(three levy components)

2024 TAX RATES Township of Cavan Monaghan										
Property Class	Municipal	County	Education	Total Tax Rate						
RES/FARM (RT)	0.00778570	0.00404756	0.00153000	0.01336326						
MULTI-RES (MT)	0.00930313	0.00483643	0.00153000	0.01566956						
MGED FOREST (MF TT)	0.00194643	0.00101189	0.00038250	0.00334082						
FARMLAND (FT)	0.00194643	0.00101189	0.00038250	0.00334082						





Upper & Lower Tier Budgets

Peterborough County is the upper-tier municipal government that is comprised of eight lower-tier municipalities. The services provided by county governments are usually limited to arterial roads, ambulance, health and social services and county land use planning.

The Township of Cavan Monaghan is one of the lower-tier municipalities whereby property taxes fund a variety of services including emergency services (fire & police), animal control, building, by-law enforcement, economic development, garbage/recycling and organic collection, library services, maintenance of local road networks, sidewalks, snow removal, storm sewers, water wastewater services, facilities, parks and recreation, planning, culture & heritage and neighborhood enhancements, property tax administration & licensing.





MPAC, Province of Ontario & the Municipality

MPAC determines property assessments for all properties in Ontario.

The Government of Ontario establishes the province's assessment and taxation laws and determines education tax rates. Municipalities determine revenue requirements, set municipal tax rates and collect property taxes to pay for municipal services.

When is the next province-wide Assessment Update?

As part of the Ontario Government's Ontario Economic Outlook and Fiscal Review the Province continues to postpone the province-wide property assessment update for 2021-2025 property tax years. In 2020, the property assessments of January 1, 2016 phased-in values were reflected on the property tax roll.

The MPAC median current value assessment (CVA) in Cavan Monaghan is estimated at \$400,000. MPAC assessments do not necessarily reflect what realtors would determine is the market value of your property when you list it for sale. MPAC assessments in many cases are behind the actual current market, partly because they are only completed every four years.

What does this mean for property owners?

Property assessment will remain the same in 2025 as the 2024 tax year, unless there have been changes to a property. MPAC property assessments continue to be based on January 1, 2016 fully phased-in values.



What does this mean for property owners?

MPAC Example

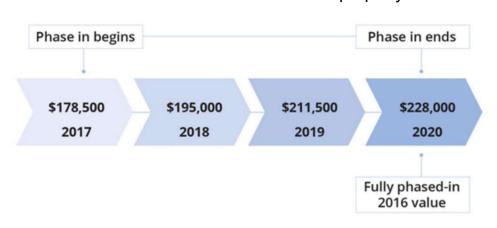
A property valued at \$228,000 on January 1, 2016 with a previous valuation of \$162,000 on January 1, 2012 experienced a valuation increase of \$66,000 over the four year phase in cycle from 2017-2020.

The difference between the 2012 value and 2016 value is divided by four

= \$228,000 - \$162,000 = \$66,000 / 4 years

= \$16,500 phase in value for each tax year

The province has postponed the MPAC valuation updates for 2021-2025 and therefore this property remains valued at \$228,000 CVA



```
Year 1 (2017)
= $162,000 + $16,500 = $178,500 CVA

Year 2 (2018)
= $178,500 + $16,500 = $195,000 CVA

Year 3 (2019)
= $195,000 + $16,500 = $211,500 CVA

Year 4 (2020)
= $211,500 + $16,500 = $228,000 CVA
```



2025 Ontario Municipal Partnership Fund (OMPF)

The Ontario Municipal Partnership Fund (OMPF) provides unconditional operating support from the province to 390 municipal governments. It uses an equalization approach to address challenges in rural and northern communities, with funding based on various community fiscal health indicators. The province maintains the OMPF structure and the program envelope with an increase of \$50 million to provide \$550 million in 2025.

In 2025, the Province is providing the Township of Cavan Monaghan with **\$580,400** in funding through the OMPF. This is in comparison to previous OMPF allocations received of; \$542,500 (2024), \$535,900(2023), \$520,200 (2022), \$510,600 (2021), \$502,300 (2020), \$504,600 (2019) and \$506,000 (2018).

The OMPF funds are utilized to help decrease the costs associated with the Operating Budget, thereby alleviating the pressure on the municipal property tax rate.





Ontario Community Infrastructure Fund (OCIF)

The province will allocate \$400 million to 423 small, rural, and northern communities across Ontario in 2025. The Township of Cavan Monaghan is set to receive \$314,191 through this year's allocation. The 2025 year-end balance of funds remaining is expected to be \$0 (zero), as the 2025 Capital Budget is utilizing the full allocation (\$314K) and the historical carry-forward balances (\$480K) through the **Public Works projects only**.

The Ontario Community Infrastructure Fund (OCIF) supports capital expenditures on core infrastructure projects included in an asset management plan. Eligible projects under this fund encompass:

- Capital construction of new core infrastructure addressing existing health or safety issues that we own.
- Capital maintenance for the renewal, rehabilitation, and replacement of core infrastructure owned by the recipient, which may include assets owned by a municipality's municipal services corporation.
- Debt-financing charges directly associated with the capital construction and maintenance of core infrastructure.



Canada Community-Building Fund (CCBF)

formerly known as the Federal Gas Tax

Canadian municipalities receive over \$2 billion from the Canada Community-Building Fund each year; Ontario's municipalities receive over \$800 million. Funds are allocated to municipalities across the province on a per-capita basis.

The Township of Cavan Monaghan is set to receive **\$328,025** through this year's allocation. The 2025 yearend balance in the CCBF fund is expected to be \$369,550, as there will be approximately \$41K remaining from historical carry forward balances. Staff recommends to retain these funds to be considered towards other capital projects such as the new Fire Station.

The Canada Community-Building Fund (CCBF) is a stable, predictable, and indexed source of funding provided up front to provinces and territories who, in turn, flow this funding to their communities. The funding allows local communities to make strategic investments in essential infrastructure, across 19 different project categories, such as: public transit, wastewater infrastructure, drinking water, solid waste management, community energy systems, local roads and bridges, capacity building, broadband and connectivity, culture, tourism, sport, recreation, fire halls and brownfield redevelopment.



Asset Replacement

The recommendations in the Potential Impact of Loss of Funding Report and the Modified Service Delivery Review were implemented through historical budgets to fiscal independence in the Operating Budget (2013) and in the Capital Budget (2015). The recommendations were implemented over three phases with the final phase to ensure that the municipal tax rate is the primary source of revenue for investment to the Asset Replacement Reserve (ARR).

\$2.9M is recommended for transfer into the Asset Replacement Reserve which represents 100% of the audited depreciation calculations of year-end 2023

Through strengthening asset management practices, our municipality can improve municipal planning by developing an approach that considers the long-term needs of the community. Identify choices, communicate benefits and better inform council decisions on what infrastructure projects deliver the most value. Since 2016, the municipality has transferred approximately 77% of the annual audited depreciation to the ARR. Including all transfers to date (2012-2024) the municipality has transferred a cumulative total of \$23M.



Reserve and Reserve Funds

The Township of Cavan Monaghan sets aside funds are part of the annual budget for reserves and reserve funds. Reserves ensure that the municipality can "weather the storms" and sustain critical infrastructure over the long term without significant fluctuations to the tax rate.

How Reserves and Reserve Funds Work



Established by Council or Province

Reserves and reserve funds are established by municipal councils through by-laws.

Provincial legislation can

require municipalities to establish reserves for specific types of revenue.



Strategy for Funding Programs and Projects

Reserves are typically part of an overall strategy for funding operating programs and projects.

These funds help offset unexpected expenses or revenue shortfalls.







Flexible or Committed Funds

Reserve funds are either obligatory or discretionary.

Discretionary reserve funds are set by municipal councils

for specific purposes. Councils can have flexibility to decide how the money is used.

Obligatory reserve funds are required by provincial statutes or contractual agreements and can only be used for their intended purpose.



Tool for Long-term Financial Sustainability

Reserves and reserve funds are an important tool for a municipality's long-term financial sustainability.

Setting money aside for unavoidable events (like floods) and for capital projects (like road repairs) reduces the need for long-term borrowing or imposing sudden tax increases on current or future taxpayers.





Keeping Reserves only for Intended Purposes

Using reserves for their intended purposes is a financial best practice:

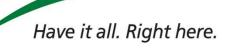


- In case of emergency, tax
 rates and user rates can
 remain relatively
 stable. Taxpayers are not burdened by
 significant increases.
- Money can be saved for major capital projects that benefit communities as a whole.
- Municipalities can continue to practice long-term financial sustainability, and better plan and budget for the future.

If reserves are used for unintended purposes:



- Adequate funds may not be available to cover emergencies.
- Property taxes may need to increase to cover any unexpected losses.
- A lack of funds to maintain a state of good repair for capital infrastructure may lead to decreased service levels.
- There will be a funding gap for projects for which funds were set aside. Projects will be at risk in the event of economic shocks.





Annual Repayment Limit (ARL)

The ARL may be summarized as the maximum amount that a municipality can pay in principal and interest payments in the year for new long-term debt (and in annual payments for other financial commitments) without first obtaining approval from the Ontario Municipal Board.

15,578,438	Net Revenues
3,894,610	25% of Net Revenues
3,388,508	ESTIMATED ANNUAL REPAYMENT LIMIT (25% of Net Revenues less Net Debt Charges)



Ministry of Municipal Affairs and Housing 777 Bay Street,

Toronto, Ontario M5G 2E5

Ministère des affaires municipales et du logement 777 rue Bay,

Toronto (Ontario) M5G 2E5

2024 ANNUAL REPAYMENT LIMIT

(UNDER ONTARIO REGULATION 403 / 02)

MMAH CODE: 66617

MUNID: 15012

MUNICIPALITY: Cavan Monaghan Tp

UPPER TIER: Peterborough Co

REPAYMENT LIMIT: \$ 3,388,508





Investing in Canada Infrastructure Program (ICIP) Community Culture and Recreation Stream Grant Applications (2)

26.67% Municipal + 33.33% Provincial + 40% Federal.

Parks & Facilities Report 2019-15 (grant approved March 2022) Motion

The most recent mold assessment (December 6, 2024) was provided to Council (P&F Report 2024-05) and to protect the health and safety of the public and Township employees, the Millbrook Arena (on Needler's Lane) will remain closed.

A scope change request was submitted to the Ministry of Infrastructure and we are awaiting a final decision. A total Municipal Contribution of \$244,750 commitment has been raised over four municipal budgets (2022-2025) with project completion required by 2026.

Council Motion R/04/11/19/13 (grant approved August 2022)

\$511,750 Rehabilitation of Old Millbrook School

Total Municipal Contribution of \$129,660 over four municipal budgets (2022-2025)

with project completion required by 2026.



Capital Infrastructure Projects

On July 5, 2021 Council directed staff to proceed with the tendering process for the three infrastructure projects. The Township engaged Greenview Environmental Management to provide detailed design and tender documents for all three projects. Capital expenditures have been funded internally through Reserves and Development Charges, with debenture estimates included in the 2025 Operating Budget, under the Finance Department.

Fire Station #1 and Ambulance Station (Fire 2022-02)

The total budget for the project was estimated at \$7,979,510 and to be funded; \$1.86M Development Charge debenture, \$3.2M Township debenture and \$2.9M Reserves. The tender to build the new Fire and Ambulance Station was awarded to Gay Company Limited at the August 2, 2023 Council Meeting. There will be a report brought forward when the project is finalized.

Cavan Public Works Operation Center (PW 2022-12)

1470 County 10 - completed November 2023

The total budget for the project was \$3,089,631 and to be funded; \$1.36M Development Charge debenture, \$1.1M Township debenture and balance from Reserves. The tender for the building construction was awarded to Mortlock Construction at the May 19, 2023 Council Meeting. Council requested that staff return with alternative financial options. Staff will be drafting a report for the January 27, 2025 Council meeting.

Parks and Public Works Millbrook Depot (PW 2022-01)

70 King St. West - completed October 2022

The total budget for the project was \$872,104 and funded; \$488K Development Charge debenture and \$384K Township debenture. The tender for building re-construction was awarded to Mortlock Construction Inc. at the January 17, 2023 Council Meeting.



Council Direction Is Now

The budget committee is comprised of the Mayor, Chief Administrative Officer and the Director of Finance. Management and senior staff provide preliminary budget estimates which have been reduced through budget committee discussions with further reductions achieved in the second draft that resulted in the 4.99% proposed municipal tax rate for further discussion and direction of Council.

The following are tax rate percentage alternatives provided with associated reductions required to balance the budget, for Council's review and consideration.

Tax Increase	Tax Levy Revenue	Budget Cuts Needed
0%	\$11,714,730	-\$584,000
1.0%	\$11,831,830	-\$466,000
2.0%	\$11,948,930	-\$349,000
3.0%	\$12,066,030	-\$232,000
4.0%	\$12.183.130	-\$115.000

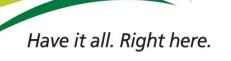
Approximately every 1% municipal residential tax rate increase equals an additional \$117,100 in revenue towards the Operating & Capital budgets.



A 1.0% municipal tax levy increase, applied to the residential annual tax bill, equals an increase of \$7.44 per \$100,000 of MPAC current value assessment (CVA)

Therefore a **1.0**% municipal tax levy increase, applied to the median MPAC current value assessment (CVA) equals; **an increase of \$29.94 per \$400,000** of MPAC

MPAC property assessments for the 2025 property tax year continue to be based on 2016 fully phased-in values.





Tax Levy Comparison

The tax rate and assessment comparisons provide a summary of the tax rate changes over the past four years. The table below is a history of the MPAC Municipal Assessment (weighted) for the Township of Cavan Monaghan and the corresponding final tax rates per year.

Tax Rate and Assessment Comparison

	2021	2022	2023	2024	2025 2nd Draft
Amount to be raised by Taxes	\$9,806,049	\$10,488,045	\$11,012,885	\$11,501,035	\$12,298,264
Weighted Assessment	\$1,431,048,372	\$1,488,177,140	\$1,517,338,016	\$1,533,673,199	\$1,561,547,234
Increase in CVA year over year	1.5%	4.0%	2.0%	1.1%	1.8%
Taxes per 100,000 Residential	\$685.24	\$704.76	\$725.80	750.20	TBD
Increase in Tax Levy %	1.0%	2.85%	3.00%	3.37%	4.99%



The Consumer Price Index rose 2% in the 12 months to August; on the September 2024 notice from Statistics Canada and the municipal wage grid indexed as per Personnel Policy By-law 2020-12, Sec. 12.1.4.

The Canadian Union of Public Employees Local 1306.2/1306.8 collective agreements renewed in 2022 on By-law No. 2022-48 (Parks) and 2022-34 (Public Works) with a 5.25% wage increase over a three year term (2022-2024). Negotiations will open in 2025.

The Construction Price Index rose 3.3% year over year (Q3 2023 to Q3 2024) and the 2025 Development Charges will be indexed as per By-law No. 2019-18, Section 5.1.

On December 16, 2024 Council approved the annual User Fees & Charges By-law, Finance Report 2024-14, to ensure municipal revenues for services reduce the impact of the cost of services on the municipal property tax rate.



2025 Municipal Tax Rates

2nd Draft (4.99% increase)

Property Class Description	RTC	RTQ	2025 MPAC Roll Total	Tax Ratio	Tax Rate Reduction	Weighted Assessment	2nd Draft Tax Rate	2nd Draft 2025 Taxes
Commercial, , Exempt From Taxation, But Eligible For Payment-In-Lieu Of Taxes At The Fu	Rate. C	F	2,690,700	1.0986	1	2,956,003	0.00865223	23,281
Commercial, Payment In Lieu, Full, Excess Land	C	V	105,000	1.0986	0.7	80,747	0.00605656	636
(No School Rates).	C	G	1,161,000	1.0986	1	1,275,475	0.00865223	10,045
Commercial, Taxable vacant land shared, Subject To Payment-In-Lieu Of Taxes At The Full	Rate. C	J	112,000	1.0986	0.7	86,130	0.00605656	678
Commercial, Taxable At The Full Rate.	C	Т	99,348,944	1.0986	1	109,144,750	0.00865223	859,590
Commercial taxable: Excess land	C	U	3,356,507	1.0986	0.7	2,581,221	0.00605656	20,329
Commercial, Taxable At The Vacant Land Rate.	С	X	3,772,300	1.0986	0.7	2,900,974	0.00605656	22.847
Commerical payment in lieu full vacan land	C	Y	136,000	1.0986	0.7	104,587	0.00605656	824
Commercial payment in lieu general vacant land	С	Z		1.0986	0.7	50	0.00605656	0
New Construction Commercial: Full No Support	X	Т		1.0986	1	-	0.00865223	0
Exempt	Е		86,288,565	0	0	-	*	0
Farmland, Taxable At The Full Rate.	F	Т	217,946,900	1	0.25	54.486.725	0.00196892	429,121
Industrial, Taxable, Shared Payment-In-Lieu (Not Pil But Shared As If It Was)	1	Н	117,300	1.5432	1	181,017	0.01215376	1,426
Industrial, Taxable, Excess Land, Shared Payment in Lieu	1	K	57.200	1.5432		100000000000000000000000000000000000000	0.00789995	452
Industrial, Taxable At The Full Rate.	1	Т	6,719,700	1.5432		10,369,841	0.01215376	81,670
Industrial, Taxable At The Vacant Land Rate, Excess Land	i	U	411,300	1 5432			0.00789995	3,249
Industrial, Taxable At The Vacant Land Rate.	i	X	3,834,900	1.5432)	0.00789995	30.296
New Construction Industrial, Taxable At The Full Rate.	j	T	5,50 1,500	1.5432		-	0.01215376	0
Pipeline Taxable: Full	P	Т	8,135,000	1	0.9386	7.635.511	0.00739212	60.135
Multi-Residential Taxable: Full	М	T	4,009,000	1	1	4.009.000	0.00787569	31.574
(No School Rates).	R	G	2,117,000	1	1	2,117,000	0.00787569	16,673
Full Rate.	R	Р		1	1	-41.1/4	0.00787569	0
Residential, Taxable At The Full Rate.	R	T	1,356,835,884	1	1	1,356,835,884	0.00787569	10,686,019
Managed Forest, Taxable At The Full Rate.	T	Т	8,729,200	1	0.25	The State of the S	0.00196892	17,187
Aggregate Extraction	V	T	225,700	1,255712	1	283,414	0.00988960	2.232
			\$ 1,806,110,100			1,561,547,234		12,298,264
					1.5	2025 Estimated	Budget Require	12,298,264
Estimated Break-even, with 0% TAX INCREASE, equals \$213,695 of additional tax revenue			2025	\$787.57	8	Amount to be ra	aised by taxes	12,298,264
			2024	\$750.20	Ţ	Weighted Asse	ssment	1,561,547,234
	Estimated increase	in Resi	E1 232	4.99%		Tax Rate	Jonione	0.00787569
4	Value of increase p				e N	Taxes per 100, Assessment	000 Residential	787.57

Approximately every 1% residential tax rate increase equals \$117,100



2025 Budget Summary 2nd Draft (4.99% increase)

House to all Districtions									
Have it all. Right here.						Prov/Fed	DC's and/or	User Fees &	
					Tax Levy	145 500 1000	Reserve	Other	
Summary 2025 1st Draft Budget	Operating	Operating	Capital	Total	1 10 10 10 10 10 10 TO	Grant	Funds	Revenue	Total
	% Net change over 2024								
Planning & ECD	-25.4%	478,800	321,693	800,493	772,693		5,000	22,800	800,493
Building	4.7%	590,940	AN INCIDENCE	590,940	-67		240,940	350,000	590,940
By-Law Enforcement	0.0%	2.000		2.000	-0.		2.000		2.000
Protective Services (Fire)	12.5%	1.284.030	1,621,000	2,905,030	1,655,114		1.159.291	90,625	2.905.030
Public Works	6.4%	2.542.080	2.619.302	5,161,382	3,015,226		2,049,456	96,700	5,161,382
Parks & Facilities Department	5.6%	1.668.405	1,782,505	3,450,910	1,895,006	1,083,634	NICO SECTION	472,270	3.450.910
Office of the CAO	7.1%	510.580	26,000	536,580	282,580	1,000,001	29,000	225,000	536.580
Office of the Clerk	6.1%	620,737	20,000	620,737	589,863		11,740	19,134	620,737
inance & Information Techonology	6.1%	1.692.171	3,177,481	4.869.632	3.786.452		424,258	658,922	4.869.632
Capital Grant Applications (pending)	7.7	7,002,17	2.699.095	2.699.095	140.890	1.365.330	1,192,875	000,022	2.699.095
Consolidated Department Net Change			2,000,000	2,000,000	3	1,303,330	1,162,015		2,000,000
Samuel .	0.0%	215.515		215.515	215.515				215.515
Council Library Board Levies & Allocated Expenses	4.1%	215,515 389,749		389,749	381,749		8,000		215,515 389,749
							0,000		
Ganaraska, Kawartha & Otonabee Conservation	7.0%	125,087		125,087	125,087		05 000	24 002	125,087
Committee's of Council	-61.1%	65,940		65,940	19,250		25,000	21,690	65,940
Police Service Contract, Board & Community Policing	2.8%	1,575,851		1,575,851	1,553,151			22,700	1,575,851
Consolidated Other Services/Levy Change		44 704 055	40.047.057	04.000.000					ā
	Projected Budget	11,761,885	12,247,056	24,008,941					2000
ess: 2024 Capital Roll Overs			(1,006,729)	(1,006,729)					(1,006,729)
.ess: Future Budget pre-approvals			(297,190)	(297,190)					(297,190)
ess: 2024 Operating Surplus (estimated)		(250,000)		(250,000)	(250,000)				(250,000)
	62	12 12 130		080 (2.8)	00 30 30				
	Total Budget	11,511,885	10,943,137	22,455,022					8
Infunded Budget to be removed (Capital)	6.5			100	5 4				
Contribution from Casino Reserve Rate Stabilization		32	-	3.4	22 5		dependencyas of t	the 2013 Operating	Budget and the 2015 C
Contribution from Casino Reserve for Capital Requests		5	1976	\$ 3 .		Budget.			
Provincial Grants (OMPF)		-			(580,400)	580.400	■ 2025 OMPF allo	cation notice	7
Provincial Grants (OCIF-Formula-Based Funding)					(314,191)	0.00	and the diffe	and the state of t	(314,191)
Contribution to Future Infrastructure Reserve					314,191				314.191
Ontario Lottery & Gaming Corp. (OLG) Revenues, 150 Slots	(estimated)				(350,000)				(350,000)
Contributions to Asset Replacement Reserve Loan	(and the same of				350,000				350,000
Canada Community Building Fund (prev FedGasTax Grant)					(328,025)				(328,025)
Contributions to Capital Roads Projects				12	328,025				328,025
Special Charges; Environmental Services and BIA Levy		540.510		540.510	443,290		-	97,220	540.510
Total (including Casino, Fe	ed Gas Tax & BIA)	12,052,395	10,943,137	22,995,539	14,045,466	3,029,364	5,147,560	2,077,061	22,995,539
. san frames & spring 1.		12,032,333	10,043,137	22,000,000	14,040,400	3,023,304	5,147,500	2,011,001	22,000,000
Revenues		Operating	Capital	Total a	4.99% Residentia	Tay Pata Incon	-00		_
General Tax Levy		8,180,905	4,117,351	12,298,264				e equals \$117,100	
Special Charges, Environmental Services and BIA Levy		443,290	-	443,290	- Commodely ev	The reside to	ar way i out in all 6000	- whoma \$111/100	
Provincial/Federal Grants		(347,599)	3,376,963	3,029,364					
Development Charges & Reserve Funds		1,698,737	3,448,823	5,147,560					
Jser Fees & Other Revenue		2,077,081		2,077,061					
	Total	12,052,394	10,943,137	22,995,539					
Special Charges					29				
Environmental Levy		519.290		519,290	425,290			94,000	519.290
		~10,E0U	1350	~ 10,E0U					
		21 220		21 220	18 000			3 220	21.220
Milbrook BIA	Total	21,220 540,510	-	21,220 540,510	18,000 443,290			3,220 97,220	21,220 540,510



Operating Budget

The Operating budget presented contains a consolidated department net increase of 4.7% which includes increased pressure on expenditures, maintaining efficiencies and improving online access/delivery of services as set by Council, policy, by-law, and provincial legislation requirements.

The summary below indicates each department's efforts to maintain operations, managing inflation and adjusting to the pressures on delivery of products and services.

The following adjustments have been applied across all departments;

- Alignment of all staff wages to primary departments, no allocations between departments, and amended as per Gallagher Pay Equity Review (Oct. 21, 2024),
- Updated source deductions and benefit rates (OMERS, EI, CPP, EHT, WSIB, Manulife, etc.),
- 2% CPI wage grid indexing applied as per By-law No. 2020-12, Section 12.1.4,
- 2% increase to Hydro, Gas & Fuel and Telecommunication services,
- 2% increase to internal "allocation" expense lines across departments



	2024	2025		
Operating Budget	Final Budget	2nd Draft	Varian	ce
Planning & ECD	\$611,200	\$456,000	-\$155,200	-25.4%
Building (funded through Building Reserve)	\$619,944	\$590,940	-\$29,004	-4.7%
By-law Enforcement	\$0	\$0	\$0	0.0%
Protective Services	\$1,005,078	\$1,148,905	\$143,827	14.3%
Public Works	\$2,270,954	\$2,425,380	\$154,426	6.8%
Public Works - Environmental	\$520,745	\$519,290	-\$1,455	-0.3%
Parks & Facilities	\$1,128,927	\$1,196,135	\$67,208	6.0%
Office of the CAO	\$239,550	\$256,580	\$17,030	7.1%
Office of the Clerk	\$555,783	\$589,863	\$34,080	6.1%
Finance & Information Technology	\$523,423	\$643,691	\$120,268	23.0%
Consolidated Department Net Changes	\$7,475,604	\$7,826,784	\$351,179	4.7%
150				
Council	\$215,500	\$215,515	\$15	0.0%
Library Board Operating Levy	\$320,396	\$333,486	\$13,090	4.1%
Library Allocated Expenses	\$17,327	\$20,263	\$2,936	16.9%
Library Board Capital Levy	\$22,000	\$28,000	\$6,000	0.0%
Ganaraska, Kawartha & Otonabee Conservation	\$116,901	\$125,087	\$8,186	7.0%
Committees of Council	\$49,500	\$19,250	-\$30,250	-61.1%
Police Contract & Services	\$1,510,657	\$1,553,151	\$42,494	2.8%
Consolidated Other Services/Levy Changes	\$2,252,281	\$2,294,752	\$42,472	1.9%
Total Department & Other Services/Levy	\$9,727,885	\$10,121,536	\$393,651	4.0%
Water & Wastewater Expenses	\$1,650,148	\$1,650,456	\$308	0.0%
Consolidated Other Services/Levy Changes	\$11,378,033	\$11,771,992	\$393,959	3.5%



Environmental Tax Rate

The 2025 Environmental Budget has a \$1,455 decrease in operational costs for municipal waste programs and transfer station expenses. Council approved Public Works Report 2022-18, extending the service contract with Wither's Waste Management. In 2025, the municipality will continue to receive revenue from Circular Materials Ontario for Blue Box materials collected at the Transfer Station. This results in a reduced environmental tax rate by \$1.42 per \$100,000 of current value assessment.

Water and Wastewater

The Water and Wastewater Operating Budget is based on the Water & Wastewater Financial Plan, the Rate Study, User Fees and Charges By-law No. 2020-66, and the 2022 Watson & Associates Rate Study Analysis (By-law No. 2022-67). Remaining funds at year-end are transferred to the Water & Wastewater Reserve for future capital projects or operational costs. Water services are funded by user fees; therefore, they do not impact the municipal tax rate.





Capital Budget Overview

In order to progress and grow, the municipality must also look beyond simply providing existing services.

A municipality needs to be guided by a clear and overarching vision of what it is to become.

Infrastructure is funded through the Capital Budget.

The bulk of that funding is used to maintain and rehabilitate existing infrastructure as identified in the Asset Management Plan. As funding allows, the municipality continues to fund growth, building new infrastructure and investing in the future. These are investments that residents and businesses will benefit from for years to come and which contribute to the growth of our economy and quality of life.



The 2025 Capital Budget presented contains an estimated \$12,247,056 total Capital Requests including the 2024 capital rollovers. The proposed projects align with the Corporate Priorities and are included within the draft municipal tax levy increase.

Total Capital Requests	\$12,247,056
Less: 2024 Capital Roll Over	(\$1,006,729)
Less: Future Year pre-approvals	(\$297,190)
Total 2025 Capital Expenditures	\$10,943,137
Less: Asset Replacement Reserve Funding	(\$910,050)
Less: Reserves and/or Other Funding	(\$4,550,406)
Less: Grant Applications (pending)	(\$1,365,330)
Net 2025 Capital Expenditures	\$4,117,351
Net 2024 Capital Expenditures	\$3,877,540
Funding Sources:	
Asset Replacement Reserve funded through the Municipal Tax Levy	\$2,952,902
Capital Requests funded through the Municipal Tax Levy (1st Draft)	\$1,164,449
Total Capital Funded through Municipal Tax Levy	\$4,117,351



Capital Changes to Date

The primary Capital project amendments between the 1st and 2nd drafts that reflect the impact on the municipal tax rate are as follows;

+ \$5,800	Add Facility Recreation Management Software
+ \$7,000	MRHAC request to increase Station Park Sign to \$14K
- \$5,000	Application of MMAH Funds towards Gov Stack Migration
- \$5,000	Reduce Tsf to Reserves for Zoning By-law to \$5K
- \$40,000	Reduce Tsf to Reserves for Official Plan to \$10K
+ \$117,100	Add Tsf to Parkland General Reserve Fund per Council (Nov.21)
+ \$15,000	MVT request to add MVT Bridge @ OMS
- \$84,400	CCBF Funding applied to Hot Mix Paving
- \$65,745	CCBF Funding applied to Sidewalks (Fredrick Street)
- \$100,000	Defer of Fallis Line East Road Extension to future budget year

Notes;

- 1. Road Milling (Hardtop Pulverization) was allocated amongst the surface treatment roads maintaining the full project costs including pulverization.
- 2. Public Works has provided additional details regarding the proposed allocation to reserve funds for the future acquisition of a Roadside Mower, with the intended purchase estimated in 2028.



The Township of Cavan Monaghan Capital Requests in 2025

2nd Draft (including 2024 roll-overs)

Transfers Asset

Transfers

Capital Item Requested	Requested Purchases	and the same of th	Specific Reserves	2024 Roll Overs	Replacement Reserve	Future Budget pre-approvals	Adjusted Total
Chief Administrative Officer							
Corporate Strategic Plan (50k RSV), rollover	\$26,000			(\$26,000)			\$0
Total Chief Administrative Officer	\$26,000	\$0	\$	0 (\$26,000)	\$0	\$0	\$0
				2024 Capital Request Ad	ljusted Total (Chief A	dministrative Officer)	\$0
Finance							
Asset Management, Policy & Reporting - Bill 6, O.Reg 588/17, rollover	\$25,997			(\$25,997)			\$0
Asset Management Reserve, O.Reg 588/17 (Municipal Infrastructure)		K Do			\$2,952,902	100% YE2023 Deprecia	ion \$2,952,902
Development Charges Study, 5 year update	\$33,200	(\$33,200) DC	,				\$0
Total Finance	\$59,197	(\$33,200)	\$		\$2,952,902	\$0	\$2,952,902
				2024	Capital Request Adj	iusted Total (Finance)	\$2,583,05
Information Technology							
Network, Server, Switches & IT Infrastructure, rollover	\$56,028			(\$56,028)			\$0
IT Modernization Plan, MMP Grant II (MNP), rollover	\$30,579			(\$30,579)			\$0
IT & Service Modernization Plan, MMP Grant I (MNP), rollover	\$25,000			(\$25,000)			\$0
Hardware Replacement Program & Upgrades	\$41,455			(\$19,869)			\$21,586
Facility Recreation Management Software	\$7,300	(\$1,500) MMA	H RSV				\$5,800
Postage Machine (Neopost)	\$5,000						\$5,000
Total Information Technology	\$165,362	(\$1,500)	\$		\$0	\$0	\$32,386
					2024 Capital Reques	st Adjusted Total (IT)	\$13,325

Reserve/



TSF to RSV - Cavan Monaghan Zoning By-Law (126k RSV, FPD 2027)

Total Planning, Building & ECD

Website Gov Stack Migration

TSF to RSV - Official Plan (145k RSV, FPD 2026)

The Township of Cavan Monaghan Capital Requests in 2025

2nd Draft (including 2024 roll-overs)

(\$91,543)

Requested Other Funding Specific Replacement **Future Budget** Capital Item Requested **Purchases** Available Reserves 2024 Roll Overs Reserve pre-approvals **Adjusted Total** Planning, Building & ECD (Economic Community Development) (\$39,543) 2019-2022 CIP Incentives, rollover \$39,543 \$0 CIP Incentives, rollover \$40,000 (\$15,000)\$25,000 Baxter Creek Floodplain SPA (Special Policy Area) \$40,000 (\$30,000)\$10,000 Planning and Engineering Studies (Employment Lands) \$150,000 \$150,000 (\$7,000) Station Park Sign \$14,000 \$7,000 (\$5,000) MMAH RSV

(\$5,000)

\$23,150

\$306,693

Reserve/

Transfers

\$5,000

\$10,000

\$15,000

2024 Capital Request Adjusted Total (Planning, Building & ECD)

\$0

Transfers Asset

\$18,150 \$5,000

\$10,000

\$225,150

\$40,000

\$0



The Township of Cavan Monaghan Capital Requests in 2025

2nd Draft (including 2024 roll-overs)

Transfers Asset

2024 Capital Request Adjusted Total (Parks & Facilities)

	Requested	Other Funding	Specific		Replacement	Future Budget	
Capital Item Requested	Purchases	Available	Reserves	2024 Roll Overs	Reserve	pre-approvals	Adjusted Total
Parks and Facilities							
Tsf to RSV - Parkland General Reserve Fund			\$117,100				\$117,100
Old Millbrook School - 2020 ICIP Grant approved Aug 2021 (R/04/11/19/13)	\$511,750	(\$375,266)	ICIP	(\$104,084)			\$32,400
Millbrook Arena - 2020 ICIP Grant approved March 2021 (P&F 2019-15)	\$966,000	(\$708,368)	ICIP	(\$196,452)			\$61,180
Community Center Furniture, Fixtures & Equipment (CMCC), rollover	\$46,655			(\$46,655)			\$0
Tsf to RSV - Demolition of the Millbrook Arena (100k RSV)			\$100,000				\$100,000
Tsf to RSV - 2014 Dodge Ram PR-03 replacement, (10k RSV, FPD 2028)			\$10,000				\$10,000
Tsf to RSV - Olympia Ice Resurfacer, (10k RSV, FPD 2029)			\$10,000				\$10,000
Tsf to RSV - Bell Restoration (FPD 2028)			\$1,000				\$1,000
David Suzuki Foundation's Butterfly Project	\$5,000						\$5,000
MVT Bridge @ OMS	\$15,000						\$15,000
Total Parks & Facilities _	\$1,544,405	(\$1,083,634)	\$238,100	(\$347,191)	\$0	\$0	\$351,680

Reserve/

Transfers

\$464,971



The Township of Cavan Monaghan Capital Requests in 2025

2nd Draft (including 2024 roll-overs)

Capital Item Requested	Requested Purchases	Reserve/ Other Funding Available	Transfers Specific Reserves	2024 Roll Overs	Transfers Asset Replacement Reserve	Future Budget pre-approvals	Adjusted Total
Protective Services (Fire)							
Replace-1989 Chev 1/2 Ton Grass Fire Unit U5-89 (80k RSV, R/O 2024)	\$135,000	(\$80,000)	EE	(\$44,418)	(\$10,582)		\$0
Repeater and Communication Upgrades, (47k RSV, FPD 2025)	\$75,000	(\$75,000)	EE				\$0
Bunker Gear	\$35,000				(\$26,950)		\$8,050
Back Up Generator Station 2	\$17,000				(\$13,090)		\$3,910
Fire Hoses	\$15,000				(\$11,550)		\$3,450
Tsf to RSV-SCBA Units			\$27,000				\$27,000
Replace-2000 GMC Tanker #T1-00, (482k RSV, FPD 2026) preapproved PW2004-XX	\$842,000	(\$482,000)			(\$75,314)	(\$142,343)	\$142,343
Replace-2003 Chevy C5500 Rescue Truck #R1-03, (267k RSV, FPD 2026) preap	\$450,000	(\$267,000)	EE		(\$73,305)	(\$54,847)	\$54,848
Tsf to RSV-SRU Team Training, (40k RSV, FPD 2026)			\$5,000				\$5,000
Tsf to RSV-2000 Ford F550 Rescue Truck #R2-00, (128k RSV, FPD 2027)			\$20,000				\$20,000
Total Protective Services	\$1,569,000	(\$904,000)	\$52,000	(\$44,418)	(\$210,791)	(\$197,190)	\$264,601
				2024 Capital Request	Adjusted Total (Prote	ctive Services - Fire)	\$255,818



The Township of Cavan Monaghan Capital Requests in 2025

2nd Draft (including 2024 roll-overs)

Capital Item Requested	Requested Purchases	Reserve/ Other Funding Available	Transfers Specific Reserves	2024 Roll Overs	Transfers Asset Replacement Reserve	Future Budget pre-approvals	Adjusted Total
Roads and Environmental Services							
Public Works Operation Centre, Fuel System, rollover	\$25,047			(\$25,047)		\$0
Street Light Replacement, rollover	\$72,120	(\$20,000)	DC	(\$52,120)		\$0
International Tandem, PW2023-04 (pre-approved, delivery Spring/Summer 2025)	\$365,135	(\$120,000)	DC	(\$245,135)		\$0
Pre-Engineering Cost	\$30,000			(\$12,802)		\$17,198
Hot Mix Paving (Various Roads)	\$300,000	(\$84,400)	CCBF		(\$215,600)		\$0
Sharpe Line (Surface Treatment)	\$54,202	(\$15,249)	OCIF+ CCBF		(\$38,953)		\$0
Wilson Line (Surface Treatment)	\$90,336	(\$25,415)			(\$64,921)		\$0
Hutchison Line (Surface Treatment)	\$48,556	(\$13,660)	OCIF		(\$34,896)		\$0
Hillview Drive (Surface Treatment) w Cty of Ptbo	\$60,977	(\$39,066)	\$27k w County -	+ OCIF	(\$21,911)		\$0
Skiview Road (Surface Treatment)	\$24,842	(\$6,989)	OCIF		(\$17,853)		\$0
Zion Line (Surface Treatment)	\$60,975	(\$17,154)	OCIF		(\$43,821)		\$0
Howden 1/4 Line (Surface Treatment)	\$42,910	(\$12,072)	OCIF		(\$30,838)		\$0
Brown Line (Surface Treatment)	\$54,202	(\$15,249)			(\$38,953)		\$0
Slurry Seal (extend road life 5 yrs)	\$360,000	(\$360,000)	OCIF				\$0
Frederick Street Reconstruction	\$300,000	(\$300,000)	OCIF				\$0
Sidewalks (Fredrick Street)	\$90,000	(\$65,745)	OCIF		(\$24,255)		\$0
Intersection Replacement w Cty of Ptbo (TBD)	\$50,000	(\$25,000)	CCBF	(\$5,000)		\$20,000
Brookside Street Reconstruction (Phase II) (preapproved PW-2024-22)	\$125,000		50% w/County		(\$89,833)		\$35,167
Crack Seal	\$25,000						\$25,000
County Road 10 EA, Traffic Modelling (collab w County)	\$25,000	(\$25,000)					\$0
Replace - 1991 Case Backhoe 33-91 (DC 5.3.1T5-5 #3)	\$240,000	(\$185,198)	DC		(\$54,802)		\$0
Replace - Pickup Truck 4-12	\$75,000		DC		(\$22,623)		\$52,377
Tsf to RSV - Roadside Mower (FPD 2028)			\$100,000)			\$100,000
Total Roads and Environmental	\$2,519,302	(\$1,330,197)	\$100,000	(\$340,104	(\$699,259)	\$0	\$249,742
			2024 Ca	pital Request Adjuste	d Total (Roads & Env	ironmental Services)	\$523,694



The Township of Cavan Monaghan Capital Requests in 2025

2nd Draft (including 2024 roll-overs)

Have it all. Right here.	Total Project Cost	Reserve/ Other Funding Available	Transfers Specific Reserves	Grant Application (pending)	Transfers Asset Replacement Reserve	Future Budget pre-approvals	Adjusted Total
Grant Applications submitted (pending approval)							_
Active Living and Wellbeing program for Seniors (SALC)	\$80,000			(\$50,010)			\$29,990
Connection to Community Amenities @ OMS (EAF)	\$44,345			(\$33,445)			\$10,900
NEW-Station 2 Exhaust System (FPG), (55k RSV, FPD 2025)	\$31,000	(\$21,000)	EE	(\$10,000)			\$0
Fallis Line East Road Extension (HECSS) (DC 5.3.1 T5-4 #9) FPD 2026	\$2,543,750	(\$1,171,875)	C + Developer	(\$1,271,875)		(\$100,000)	\$0
Total Grant Applications	\$2,699,095	(\$1,192,875)	\$0	(\$1,365,330)	\$0	(\$100,000)	\$40,890



Grant Applications submitted, pending approvals.

													1
									E۶	stimated			
				Municipal			Total Project Muni		lunicipal	1			
	Grant Project Title	Due Date	Max	Contribution	Project	Department		Cost	1	Grant	Cor	ntribution	Submit
					Creation of Accessible Shade Structure and Connection to	j		7					7
EAF	Enabling Accessibility Fund	07/23/2024	\$ 125,000	00 25%	Community Amenities (OMS)	Parks & Facilities	\$	47,671	\$	33,259	\$	14,412	
FPG	Fire Protection Grant	09/05/2024	\$ 20,000	00 0%	Diesel Exhaust Extraction System	Fire Department	\$	109,009	\$	20,000	\$	89,009	
					Active Living and Wellbeing Program for Seniors in Cavan								1
SALC	Senior Active Living Centres (with Library)	09/12/2024	\$ 50,000	00 20%	Monaghan	Parks & Facilities	\$	84,986	\$	50,000	\$	34,986	√
HECSS	Housing Enabling Core Servicing Stream	10/18/2024	\$20,000,000	00 50%	Fallis Line Extension	Public Works	\$ 1	3,568,821	\$ 1	1,803,125	\$	1,765,696	
HEWSF	Housing Enabling Water Systems Fund (R2)	11/01/2024	\$35,000,000	00 27%	New Water Storage Pipe and Distribution Pipes	Public Works	\$19	9,737,835	\$ 1'	13,428,350	\$ (6,309,485	
CSRIF	Community Sport and Recreation Fund - Stream 2	Ongoing			Concept design in progress	Parks & Facilities							
CEPG	Community Emergency Preparedness Grant (R2)	Sept 2024 - 1	TBD			Fire Department							
CHIF	Canada Housing Infrastructure Fund	03/31/2025	\$10,000,000	00 40%									



The Township of Cavan Monaghan Water & Wastewater Capital Requests in 2025 2nd Draft

Capital Item Requested		Requested Purchases	Reserve/ Other Funding Available	2024 Roll Overs	Future Budget		Transfer to/from W & WW Reserve
Water Distribution System							
Booster Station Pump Upgrades, DC 11, rollover	\$	50.000		(\$50,000)		\$	
Advanced Metering Infrastructure Software, DC 3, rollover	5	140,000	(\$140,000)	(000,000)		\$	1 10
Hydrogeological Study for 4th Drinking Well (78 King St W), DC 6, rollove		149,000	(\$149,002)			\$	-
Bulk Water Station Upgrade, rollover	\$	60.000	(4145,002)	(\$60,000)		\$	
Booster Station Fence, rollover	\$	25,000		(\$25,000)		\$	
Reconstruction of watermain - Frederick Street	\$	450,000		(925,000)		\$	450,000
Water Rates Study User Fees	\$	15,000				\$	15,000
Tools and Equipment	S	15,000				\$	15,000
PSD CityWide Maintenance Manager	\$	50,000				\$	50,000
Pickup Truck (50% Water, 50% WWW)	\$	34,000				\$	34,000
Water Meter Replacement Program	S	20,000				\$	20,000
Total Water Distribution System	\$	1,008,002	(\$289,002)	(\$135,000)	\$0	\$	584,000
Total Water Capital	\$	1,008,002	(\$289,002)	(\$135,000)	\$0	\$	584,000
Wastewater Collection System							
Sewer Flow Monitoring, rollover	\$	50,000		(\$50.000)		\$	32
Collection System Maintenance, rollover	\$	50,000		(\$50,000)		\$	10-
Sump Pump Program, rollover	\$	50,000		(\$50,000)		\$	1 2
Wet Well Flow Meter Upgrades	\$	40,000		A 500 C C C C C C C C C C C C C C C C C C		\$	40,000
Sand Filter Replacement - WWTP	\$	25,000				\$	25,000
WWW Rates Study User Fees	\$	15,000				\$	15,000
Replacement Portable Generator	\$	100,000				\$	100,000
Sewer Needs Study	\$	20,000				\$	20,000
Pickup Truck (50% Water, 50% WWW)	\$	34,000				\$	34,000
Tools and Equipment	\$	15,000				\$	15,000
Sanitary Lateral Replacement - Frederick St	\$	100,000				\$	100,000
Wastewater Collection System	\$	499,000	\$0	(\$150,000)	\$0	\$	349,000
Total Wastewater Capital	\$	499,000	\$0	(\$150,000)	\$0	\$	349,000
Total Water and Wastewater Capital	\$	1,507,002	(\$289,002)	(\$285,000)	\$0	\$	933,000
Grant Applications submitted (pending approval)	To	otal Project Cost	Reserve/ Other Funding Available	Grant Application (pending)	Future Budget		Transfer to/from W & WW Reserve
New Water Storage Pipe and Distribution (HEWSF-r2)	\$	18,395,000		(\$13,428,350)	(\$4,837,650)	\$	129,000
Total Grant Applications			\$0	(\$13,428,350)	(\$4,837,650)	5	129,000

Have it all. Right here.



Finance Report 2025-01 Recommendations

- 1. That Council receives the 2nd Draft 2025 Budget Presentation for discussion; and
- 2. That Council approves the proposed 4.99% Municipal Residential Tax Rate increase to fund the Operating & Capital budgets for the final budget report on January 27, 2025.

Questions





Special Council Meeting

To:	Mayor and Council					
Date: January 9, 2025						
From: Kimberley Pope, Finance Department						
Report Number: Finance 2025-01						
Subject:	2 nd Draft 2025 Budget Presentation					

Recommendations:

- 1. That Council receives the 2nd Draft 2025 Budget Presentation for discussion; and
- That Council approves the proposed 4.99% Municipal Residential Tax Rate increase to fund the Operating & Capital budgets for the final budget report on January 27, 2025.

Overview:

The 2nd draft budget presented will require a consolidated 4.99% municipal residential tax levy increase to fund the proposed 2025 Operating & Capital budgets. The two public budget presentations on January 9, 2025, will provide further discussion and direction for Council, along with an opportunity for public comment during the Special Budget meeting at 6:00 p.m.

Approximately every 1% municipal residential tax rate increase equals an additional \$117,100 in revenue towards the Operating & Capital budgets.

The budget committee consists of the Mayor, the Chief Administrative Officer, and the Director of Finance. Management and senior staff submitted initial budget estimates, which were revised through discussions within the budget committee. Staff continued to seek additional opportunities to reduce budget expenditures. Furthermore, a review was conducted to ensure all remaining unspent funds from the Ontario Community Infrastructure Fund (OCIF) are fully utilized for eligible capital projects.

The following are tax rate percentage alternatives provided with associated reductions required to balance the budget, for Council's review and consideration.

Tax Increase	Tax Levy Revenue	Budget Cuts Needed
0%	\$11,714,730	-\$584,000
1.0%	\$11,831,830	-\$466,000
2.0%	\$11,948,930	-\$349,000
3.0%	\$12,066,030	-\$232,000
4.0%	\$12,183,130	-\$115,000

The year-to-date actuals within this second draft provide expenditures up to and including October 31 as received by the municipality. The estimated surplus for 2024 is currently projected at \$250,000, pending the submission of additional expenditures and year-end reconciliations.

The year-to-date actuals will be updated to include expenditures through November 30 in the final budget report. It's important to clarify that municipal budgets are based on estimated costs.

Tax Levy Comparison

The table below presents a four year history of the Municipal Property Assessment Corporation (MPAC) weighted assessments for the Township of Cavan Monaghan, along with the corresponding final tax rates for each year.

	Tax Rate ar	nd Assessment (omparison		
	2021	2022	2023	2024	2025 2nd Draft
Amount to be raised by Taxes	\$9,806,049	\$10,488,045	\$11,012,885	\$11,501,035	\$12,298,264
Weighted Assessment	\$1,431,048,372	\$1,488,177,140	\$1,517,338,016	\$1,533,673,199	\$1,561,547,234
Increase in CVA year over year	1.5%	4.0%	2.0%	1.1%	1.8%
Taxes per 100,000 Residential	\$685.24	\$704.76	\$725.80	750.20	TBD
Increase in Tax Levy %	1.0%	2.85%	3.00%	3.37%	4.99%

The growth in the municipal roll current values estimate that for every 1% municipal tax increase in the 2025 budget will result in \$117,100 of municipal tax revenues.

An estimated 1% municipal tax levy increase equals a property tax increase of;

- \$7.44 per \$100,000 current value assessment, based on the current MPAC Assessment Roll Total (2016 phased-in values),
- \$29.94 per \$400,000 current value assessment, based on the median MPAC Assessment Roll Total (2016 phased-in values).

2025 Ontario Municipal Partnership Fund (OMPF)

The Ontario Municipal Partnership Fund (OMPF) provides unconditional operating support to 390 municipal governments throughout the province. This fund employs an allocation method to address challenges in rural and northern communities, allocating funding based on fiscal health indicators. The province oversees the OMPF's structure and program funding, which will increase by \$50 million, resulting in a total of \$550 million available in 2025.

In 2025, the province is providing the Township of Cavan Monaghan with \$580,400 in funding through the OMPF. This is in comparison to previous OMPF allocations received of; \$542,500 (2024), \$535,900(2023), \$520,200 (2022), \$510,600 (2021), \$502,300 (2020), \$504,600 (2019) and \$506,000 (2018).

The OMPF funds are utilized to help decrease the costs associated with the Operating Budget, thereby alleviating the pressure on the municipal property tax rate.

Ontario Community Infrastructure Fund (OCIF)

The province will allocate \$400 million to 423 small, rural, and northern communities across Ontario in 2025. The Township of Cavan Monaghan is set to receive \$314,191 through this year's allocation. The 2025 year end balance of funds remaining is expected to be \$0 (zero), as the 2025 Capital Budget is utilizing the full allocation (\$314K) and the historical carry forward balances (\$480K) through the Public Works projects.

The Ontario Community Infrastructure Fund (OCIF) supports capital expenditures on core infrastructure projects included in an asset management plan. Eligible projects under this fund encompass:

- Capital construction of new core infrastructure addressing existing health or safety issues that will be owned by the recipient.
- Capital maintenance for the renewal, rehabilitation, and replacement of core infrastructure owned by the recipient, which may include assets owned by a municipality's municipal services corporation.
- Debt-financing charges directly associated with the capital construction and maintenance of core infrastructure.

Canada Community-Building Fund (CCBF)

formerly known as Federal Gas Tax

Canadian municipalities receive over \$2 billion from the Canada Community-Building Fund each year; Ontario's municipalities receive over \$800 million. Funds are allocated to municipalities across the province on a per-capita basis.

The Township of Cavan Monaghan is set to receive \$328,025 through this year's allocation. The 2025 year-end balance of funds remaining is expected to be \$369,550, as there will be approximately \$41K remaining from historical carry forward balances. Staff recommends to retain these funds to be considered towards the capital construction of the new Fire Station.

The Canada Community-Building Fund (CCBF) is a stable, predictable, and indexed source of funding provided up front to provinces and territories who, in turn, flow this funding to their communities. The funding allows local communities to make strategic investments in essential infrastructure, across 19 different project categories: public transit, wastewater infrastructure, drinking water, solid waste management, community energy systems, local roads and bridges, capacity building, highways, local and regional airports, short-line rail, short-sea shipping, resilience, broadband and connectivity, culture, tourism, sport, recreation, fire halls and brownfield redevelopment.

MPAC Provincial Property Assessment Update

On August 16, 2023, the Ontario Government announced a regulation to amend the Assessment Act, extending the postponement of province-wide property reassessments through the end of the 2021-2024 cycle. Property assessments for 2025 will continue to be based on the MPAC January 1, 2016 values.

The 2025 MPAC estimated roll total has risen by approximately 1.8% due to new development and growth within the Township in 2024, which is anticipated to generate an additional \$213,695 in municipal tax revenues for the 2025 property tax year.

The MPAC median current value assessment (CVA) in Cavan Monaghan is estimated at \$400,000 (2016 phased-in values). As MPAC assessments continue to rely on 2016 values, they do not reflect the current market values assigned by real estate professionals when a property is listed for sale.

Example:

A property valued at \$228,000 on January 1, 2016 will continue to be valued at \$228,000 for the 2025 property tax year.

This same property with a previous valuation of \$162,000 (2012) experienced a valuation increase of \$66,000 over the four-year phase in cycle from 2017-2020. The difference between the 2012 value and 2016 value is divided by four to determine the phase in value for each tax year.

- \$228,000 \$162,000 = \$66,000
- \$66,000 / 4 years = \$16,500



Financial Impact:

Operating

The Operating budget has a consolidated net increase of 4.7% across all departments. This increase accounts for rising expenditures, efforts to maintain efficiency, and initiatives to enhance online access and service delivery, in accordance with the requirements set by the Council, policy, by-law, and provincial legislation. The summary below outlines each department's efforts to sustain operations while managing inflation and responding to the challenges of delivering products and services.

	2024	2025		
Operating Budget	Final Budget	2nd Draft	Varianc	e
Planning & ECD	\$611,200	\$456,000	-\$155,200	-25.4%
Building (funded through Building Reserve)	\$619,944	\$590,940	-\$29,004	-4.7%
By-law Enforcement	\$0	\$0	\$0	0.0%
Protective Services	\$1,005,078	\$1,148,905	\$143,827	14.3%
Public Works	\$2,270,954	\$2,425,380	\$154,426	6.8%
Public Works - Environmental	\$520,745	\$519,290	-\$1,455	-0.3%
Parks & Facilities	\$1,128,927	\$1,196,135	\$67,208	6.0%
Office of the CAO	\$239,550	\$256,580	\$17,030	7.1%
Office of the Clerk	\$555,783	\$589,863	\$34,080	6.1%
Finance & Information Technology	\$523,423	\$643,691	\$120,268	23.0%
Consolidated Department Net Changes	\$7,475,604	\$7,826,784	\$351,179	4.7%
Council	\$215,500	\$215,515	\$15	0.0%
Library Board Operating Levy	\$320,396	\$333,486	\$13,090	4.1%
Library Allocated Expenses	\$17,327	\$20,263	\$2,936	16.9%
Library Board Capital Levy	\$22,000	\$28,000	\$6,000	0.0%
Ganaraska, Kawartha & Otonabee Conservation	\$116,901	\$125,087	\$8,186	7.0%
Committees of Council	\$49,500	\$19,250	-\$30,250	-61.1%
Police Contract & Services	\$1,510,657	\$1,553,151	\$42,494	2.8%
Consolidated Other Services/Levy Changes	\$2,252,281	\$2,294,752	\$42,472	1.9%
Total Department & Other Services/Levy	\$9,727,885	\$10,121,536	\$393,651	4.0%
Water & Wastewater Expenses	\$1,650,148	\$1,650,456	\$308	0.0%
Consolidated Other Services/Levy Changes	\$11,378,033	\$11,771,992	\$393,959	3.5%

The Canadian Union of Public Employees Local 1306.2/1306.8 collective agreements renewed in 2022 on By-law No. 2022-48 (Parks) and 2022-34 (Public Works) with a 5.25% wage increase over a three-year term (2022-2024).

The Consumer Price Index rose 2% in the 12 months to August; on the September 2024 notice from Statistics Canada and the municipal wage grid indexed as per Personnel Policy By-law No. 2020-12, Section 12.1.4.

The Construction Price Index rose 3.3% year over year (Q3 2023 to Q3 2024) and the 2025 Development Charges will be indexed as per By-law No. 2019-18, Section 5.1.

On December 16, 2024 Council approved the annual User Fees & Charges By-law, Finance Report 2024-14, to ensure municipal revenues for services reduce the impact of the cost of services on the municipal property tax rate.

Departmental Summary

A summary of changes within the 2025 Draft Operating Budget Proposal are provided during the budget committee meetings with department management staff, as indicated below. The following adjustments have been applied across all departments;

- Align all staff wages with primary departments, removing allocations between departments and adjusting wages according to the Gallagher Pay Equity Review dated October 21, 2024,
- Update source deductions and benefit rates (including OMERS, EI, CPP, EHT, WSIB, Manulife, etc.) to reflect the rates for 2025,
- 2% CPI wage grid indexing applied as per By-law No. 2020-12, Section 12.1.4,
- 2% increase to Hydro, Gas & Fuel and Telecommunication services,
- 2% increase to internal "allocation" expense lines across departments.

The **Planning & Economic Development Department** has a decrease of 25.4% (-\$155,200) which is primarily attributed to the following:

• Planning revenues have increased due to a higher volume of applications.

The **Building Department** budget is funded through building permit revenues and therefore does not affect the municipal tax rate. The Building Department has a decrease of 4.7% (-\$29,004) which is primarily attributed building permits and revenues with increased volume of applications.

The **By-law Department** has net \$0 impact as the 2024 rollover funds are sufficient to fund the 2025 reduced by-law budget of \$2,000 without additional funds required from the 2025 municipal levy.

The **Protective Services (Fire) Department** has a consolidated increase of 14.3% (+\$143,827) which is attributed to the following;

- Alignment with the Master Fire Plan (Fire 2020-03) and the addition of a new Training Officer position (Fire 2024-03),
- Increase in the volume of calls, incident responses, and training sessions,
- Renewal of the Fire Dispatch services agreement as based on the increasing number of households.

The **Public Works Department** has a consolidated increase of 6.8% (+\$154,426) which is primarily attributed to the following;

- Completion of the Solar loan program in 2024, with no principal/interest payments thereafter,
- Indexing of costs of materials (cold mix, gravel, calcium chloride) and services. Please note that in the 1st draft, the 2024 Public Works Operating budget was reported at \$2,438,934. This figure has been amended in the 2nd draft to \$2,270,954. The adjustment reflects the removal of debentures previously allocated under Public Works, which have now been transferred to the Finance department.

The **Parks & Facilities Department** has an increase of 6.0% (+\$67,208) which is primarily attributed to the following;

- Increase in Rental, Concession, Sport Drop-In and Programming revenues,
- Increase in staffing hours due to the addition of new programs and higher rental revenues to help offset programming costs.

The **Office of the CAO** has an increase of 7.1% (+\$17,030) which is primarily attributed to corporate services, legal and human resources administration expenditures.

The **Office of the Clerk** has an increase of 6.1% (\$34,080) which is primarily attributed to the following;

- Increase of 6% for municipal Corporate Insurance for all tax funded departments,
- Increase of 20% towards Cemeteries.

The **Finance Department & Information Technology** has an increase of 23% (\$120,268) which is primarily attributed to the following;

- Debenture estimates for: Parks and Public Works Millbrook Depot, Cavan Public Works Operation Center, and Fire Station No. 1 with Ambulance Station,
- An increase in the cost of software licensing and support, accompanied by a reduction in IT reserves.

The **Council** budget has an increase of 0.01% (+\$15) which is established by the Council Remuneration By-law No. 2023-30 and indexing.

The **Conservation and Authorities** budget has a consolidated increase of 7% (\$8,186) as per budgets and levy requests.

The **Committees of Council** budget has a decrease of 61% (-\$30,250) as consolidated from all committees; Millbrook Valley Trails (MVT), Committee of Adjustment, MRHAC and the Sustainability Advisory Committee (SAC). The Chairs presented their proposed budget requests to Council during the 1st draft budget discussions.

The **Millbrook Business Improvement Area** (BIA) board proposed a 12.5% increase (+\$2,000) to the BIA levy. This proposal was approved at a special BIA Budget Meeting held during the November 28, 2024 Annual General Meeting (AGM). The BIA's budget request will be presented by Deputy Mayor Huntley at the second budget meeting, as it was deferred during first draft discussions.

The **Police Contract & Services** budget has an estimated increase of 2.8% (\$42,494) primarily attributed to the increase in Police Contract with estimated Insurance Premiums, not yet confirmed.

Environmental Tax Rate

The 2025 Environmental Budget has a \$1,455 decrease in operational costs for municipal waste programs and transfer station expenses. Council approved Public Works Report 2022-18, extending the service contract with Wither's Waste Management. In 2025, the municipality will continue to receive revenue from Circular Materials Ontario for Blue Box materials collected at the Transfer Station. This results in a reduced environmental tax rate by \$1.42 per \$100,000 of current value assessment.

Water and Wastewater

The Water and Wastewater Operating Budget is based on the Water & Wastewater Financial Plan, the Rate Study, User Fees and Charges By-law No. 2020-66, and the 2022 Watson & Associates Rate Study Analysis (By-law No. 2022-67). Remaining funds at year-end are transferred to the Water & Wastewater Reserve for future capital projects or operational costs. Water services are funded by user fees; therefore, they do not impact the municipal tax rate.

Capital

The 2025 Capital Budget presented contains an estimated \$12,247,056 total Capital Requests including the 2024 capital rollovers. The proposed projects align with the Corporate Strategic Plan and are included within the draft municipal tax levy increase.

A summary of the 2025 draft Capital Budget is provided below;

\$12,247,056
(\$1,006,729)
(\$297,190)
\$10,943,137
(\$910,050)
(\$4,550,406)
(\$1,365,330)
\$4,117,351
\$3,877,540
\$2,952,902
\$1,164,449
\$4,117,351
-

The primary Capital project amendments between the 1st and 2nd drafts that reflect the impact on the municipal tax rate are as follows;

+ \$5,800	Add Facility Recreation Management Software
+ \$7,000	MRHAC request to increase Station Park Sign to \$14K
- \$5,000	Application of MMAH Funds towards Gov Stack Migration
- \$5,000	Reduce Tsf to Reserves for Zoning By-law to \$5K
- \$40,000	Reduce Tsf to Reserves for Official Plan to \$10K
+\$117,100	Add Tsf to Parkland General Reserve Fund per Council (Nov.21)
+ \$15,000	MVT request to add MVT Bridge at OMS
- \$84,400	CCBF Funding applied to Hot Mix Paving
- \$65,745	CCBF Funding applied to Sidewalks (Fredrick Street)
- \$100,000	Defer of Fallis Line East Road Extension to future budget year

Note: Road Milling (Hardtop Pulverization) was allocated amongst the surface treatment roads maintaining the full project costs including pulverization.

Roadside Mower (Transfer to Reserve)

The Director of Public Works has provided additional details regarding the proposed allocation to reserve funds for the future acquisition of a Roadside Mover, with the intended purchase estimated in 2028. The Township currently incurs an annual expense of \$30,000 for the rental of a mower utilized for roadside cutting to manage grasses and weeds; however, its cutting range is limited to 8 to 10 feet from the gravel shoulder. In recent years, staff have noted the need for additional maintenance or further cutting to prolong the lifespan of the roads and improve sight lines. Acquiring a roadside mower presents an opportunity to improve roadway maintenance. The Public Works staff have evaluated the significant capital expense of the equipment compared to the rental unit costs. In the 2025 Development Charges Bylaw update, staff expect to fund approximately half of the purchase of the mower through development charges. The Director of Public Works has requested in the current budget a transfer of \$100,000 to Reserves, with a subsequent report to Council following the Development Charge update, outlining the remaining balance to be funded through future annual budgets.

Capital Infrastructure Projects

Council directed staff to proceed with the tendering process for the three capital infrastructure buildings on July 5, 2021. The Township engaged Greenview Environmental Management to provide detailed design and tender documents for all three projects.

Fire Station #1 and Ambulance Station (Fire 2022-02)

County Road 10 – pending completion in 2024

The total budget for the project was \$7,979,510 and to be funded; \$1.86M Development Charge debenture, \$3.2M Township debenture and \$2.9M Reserves. The tender to build the new Fire and Ambulance Station was awarded to Gay Company Limited at the August 2, 2023 Council Meeting.

Cavan Public Works Operation Center (PW 2022-12)

1470 County 10 - completed November 2023

The total budget for the project was \$3,089,631 and to be funded; \$1.36M Development Charge debenture, \$1.1M Township debenture and balance from Reserves. The tender for the building construction was awarded to Mortlock Construction at the May 19, 2023 Council Meeting. On October 7, 2024, in response to the Debenture Report (Finance 2024-11), Council requested that staff return with alternative financial options to be presented to the Council. This report is scheduled for January 27, 2025.

Parks and Public Works Millbrook Depot (PW 2022-01)

70 King St. West - completed October 2022

The total budget for the project was \$872,104 and funded; \$488K Development Charge debenture and \$384K Township debenture.

The tender for building re-construction was awarded to Mortlock Construction Inc. at the January 17, 2023 Council Meeting.

2020 Grant Applications approved (rollover into 2025)

Investing in Canada Infrastructure Program (ICIP) Community Culture and Recreation Stream Grant Applications (2)

Funding Program; 26.67% Municipal + 33.33% Provincial + 40% Federal.

Parks & Facilities Report 2019-15 (grant approved March 2022)

1. \$966,000 Renovation of the Millbrook Arena to a multipurpose community hub was amended by Council on June 5, 2023, P&F Report 2023-03. "That staff be directed to commence planning for the creation of a community park on the Millbrook arena lands; and That the existing users of the Millbrook arena be permitted to use the existing facility in its current state, until the final plans for the community park are approved by Council, or that the facility becomes a health and safety concern; and That Council's direction be carried forward in Phase 2 of the Parks and Recreation Plan – Vision 2035."

The most recent mould assessment (December 6, 2024) was provided to Council (P&F Report 2024-05) and to protect the health and safety of the public and

Township employees, the Millbrook Arena (on Needler's Lane) will remain closed.

A scope change request was submitted in early 2024 to the Ministry of Infrastructure and the results/outcome are unknown at the date of this report. A total Municipal Contribution of \$244,750 commitment has been raised over four municipal budgets (2022-2025) with project completion required by 2026.

Council Motion R/04/11/19/13 (grant approved August 2022)

 \$511,750 Rehabilitation of the historically designated Old Millbrook School Total Municipal Contribution of \$129,660 commitment has been raised over four municipal budgets (2022-2025) with project completion required by 2026.

Stabilized Taxation and Asset Replacement (Background)

The recommendations in the Potential Impact of Loss of OLG Funding Report (2012) and the Modified Service Delivery Review (2013) were implemented through historical budgets to bring Cavan Monaghan tax levels up to comparator municipalities and eliminated the use of OLG revenues to subsidize the municipal tax rate. The recommendations were divided into three phases to enable the municipality to

The recommendations were divided into three phases to enable the municipality to remove dependency on OLG revenues;

- Phase 1: Removal of OLG Revenues from the Operating Budget, completed in 2013, eliminating \$1.4 million OLG dependency from the annual budget (as per 2011)
- Phase 2: Removal of OLG Revenues from Capital Budget, completed in 2015, maintaining a minimum \$1.1 million contribution through the municipal levy
- Phase 3: Removal of OLG Revenues as the primary source of Revenues for investment to the Asset Replacement Reserve (ARR). Since 2016 the municipality has transferred approximately 77% of the annual audited depreciation to the ARR with a cumulative total contributions of \$23M. In 2025, \$2.9M (100% of 2023 audited depreciation) is recommended for transfer into the Asset Replacement Reserve.

It is essential that the municipality continues towards independent financial sustainability and maintains a priority to invest in Asset Replacement Reserve for future infrastructure replacement.

Reserve and Reserve Funds

The estimated 2024 Year End Reserve and Reserve Fund balances will be provided in the final budget report including the year end roll-overs. Attached is the 2023 Reserves & Development Charges Reserve Funds Report as audited by Baker Tilly KDN LLP and presented to Council on November 4, 2024, Finance Report 2024-12.

Attachments:

No. 1 2nd Draft - 2025 Tax Rate calculation (estimated)

No. 2 2nd Draft - 2025 Environmental Tax Rate calculation (estimated)

No. 3 2nd Draft - 2025 Budget Summary

No. 4 2nd Draft - 2025 Operating Budget Summary Reports

No. 5 2nd Draft - 2025 WWW Operating Budget Summary Report

No. 6 2nd Draft - 2025 Township Capital Requests

No. 7 2nd Draft - 2025 WWW Capital Requests

No. 8 2023 Reserves & Development Charges Reserve Funds

No. 9 2025 Budget Timetable

Respectfully Submitted by,

Reviewed by,

Kimberley Pope Director of Finance/Treasurer Yvette Hurley Chief Administrative Officer

2025 Municipal Tax Rates

2nd Draft (4.99% increase)

Property Class Description	RTC	RTQ	2025 MPAC Roll Total	Tax Ratio	Tax Rate Reduction	Weighted Assessment	2nd Draft Tax Rate	2nd Draft 2025 Taxes
Commercial, , Exempt From Taxation, But Eligible For Payment-In-Lieu Of Taxes At The Full Rate.	С	F	2,690,700	1.0986	1	2,956,003	0.00865223	23,281
Commercial, Payment In Lieu, Full, Excess Land	С	V	105,000	1.0986	0.7	80,747	0.00605656	636
(No School Rates).	С	G	1,161,000	1.0986	1	1,275,475	0.00865223	10,045
Commercial, Taxable vacant land shared, Subject To Payment-In-Lieu Of Taxes At The Full Rate.	С	J	112,000	1.0986	0.7	86,130	0.00605656	678
Commercial, Taxable At The Full Rate.	С	T	99,348,944	1.0986	1	109,144,750	0.00865223	859,590
Commercial taxable: Excess land	С	U	3,356,507	1.0986	0.7	2,581,221	0.00605656	20,329
Commercial, Taxable At The Vacant Land Rate.	С	Χ	3,772,300	1.0986	0.7	2,900,974	0.00605656	22,847
Commerical payment in lieu full vacan land	С	Υ	136,000	1.0986	0.7	104,587	0.00605656	824
Commercial payment in lieu general vacant land	С	Z		1.0986	0.7	-	0.00605656	0
New Construction Commercial: Full No Support	Χ	T		1.0986	1	-	0.00865223	0
Exempt	E		86,288,565	0	0	-	-	0
Farmland, Taxable At The Full Rate.	F	T	217,946,900	1	0.25	54,486,725	0.00196892	429,121
Industrial, Taxable, Shared Payment-In-Lieu (Not Pil But Shared As If It Was)	I	Н	117,300	1.5432	1	181,017	0.01215376	1,426
Industrial, Taxable, Excess Land, Shared Payment in Lieu	I	K	57,200	1.5432	0.65	57,376	0.00789995	452
Industrial, Taxable At The Full Rate.	I	Т	6,719,700	1.5432	1	10,369,841	0.01215376	81,670
Industrial, Taxable At The Vacant Land Rate. Excess Land	I	U	411,300	1.5432	0.65	412,567	0.00789995	3,249
Industrial, Taxable At The Vacant Land Rate.	I	Χ	3,834,900	1.5432	0.65	3,846,711	0.00789995	30,296
New Construction Industrial, Taxable At The Full Rate.	J	T		1.5432	1	-	0.01215376	0
Pipeline Taxable: Full	Р	T	8,135,000	1	0.9386	7,635,511	0.00739212	60,135
Multi-Residential Taxable: Full	M	T	4,009,000	1	1	4,009,000	0.00787569	31,574
(No School Rates).	R	G	2,117,000	1	1	2,117,000	0.00787569	16,673
Full Rate.	R	Р		1	1	-	0.00787569	0
Residential, Taxable At The Full Rate.	R	T	1,356,835,884	1	1	1,356,835,884	0.00787569	10,686,019
Managed Forest, Taxable At The Full Rate.	T	T	8,729,200	1	0.25	2,182,300	0.00196892	17,187
Aggregate Extraction	V	T	225,700	1.255712	1	283,414	0.00988960	2,232
			\$ 1,806,110,100			1,561,547,234		12,298,264

Estimated Break-even, with 0% TAX INCREASE, equals \$213,695 of additional tax revenue

2025 \$787.57
2024 \$750.20
Estimated increase in Residential Tax Rate % 4.99%

\$Value of increase per 100,000 Residential CVA \$37.37

2025 Estimated Budget Require	12,298,264
Amount to be raised by taxes	12,298,264
Weighted Assessment	1,561,547,234
Tax Rate	0.00787569
Taxes per 100,000 Residential	
Assessment	787.57

Approximately every 1% residential tax rate increase equals \$117,100

2025 Environmental Tax Rates

2nd Draft (5% decrease)

Property Class Description	RTC	RTQ	2025 MPAC Roll Total	Tax Ratio	Tax Rate Reduction	Weighted Assessment	2nd Draft Tax Rate	2nd Draft 2025 Taxes
Commercial, , Exempt From Taxation, But Eligible For Payment-In-Lieu Of Taxes At The Full Rate.	С	F	2,690,700	1.0986	1	2,956,003	0.00029921	805
Commercial, Payment In Lieu, Full, Excess Land	С	V	105,000	1.0986	0.7	80,747	0.00020944	22
(No School Rates).	С	G	1,161,000	1.0986	1	1,275,475	0.00029921	347
Commercial, Taxable vacan land shared, Subject To Payment-In-Lieu Of Taxes At The Full Rate.	С	J	112,000	1.0986	0.7	86,130	0.00020944	23
Commercial, Taxable At The Full Rate.	С	T	99,348,944	1.0986	1	109,144,750	0.00029921	29,726
Commercial taxable: Excess land	С	U	3,356,507	1.0986	0.7	2,581,221	0.00020944	703
Commercial, Taxable At The Vacant Land Rate.	С	Χ	3,772,300	1.0986	0.7	2,900,974	0.00020944	790
Commerical payment in lieu full vacan land	С	Υ	136,000	1.0986	0.7	104,587	0.00020944	28
Commercial payment in lieu general vacant land	С	Z	-	1.0986	0.7	-	0.00020944	-
New Construction Commercial: Full No Support	Χ	T	-	1.0986	1	-	0.00029921	-
Exempt	Е	0	86,288,565	0	0	-	-	-
Farmland, Taxable At The Full Rate.	F	T	217,946,900	1	0.25	54,486,725	0.00006809	14,840
Industrial, Taxable, Shared Payment-In-Lieu (Not Pil But Shared As If It Was)	I	Н	117,300	1.5432	1	181,017	0.00042029	49
Industrial, Taxable, Excess Land, Shared Payment in Lieu	1	K	57,200	1.5432	0.65	57,376	0.00027319	16
Industrial, Taxable At The Full Rate.	1	T	6,719,700	1.5432	1	10,369,841	0.00042029	2,824
Industrial, Taxable At The Vacant Land Rate. Excess Land	1	U	411,300	1.5432	0.65	412,567	0.00027319	112
Industrial, Taxable At The Vacant Land Rate.	1	Χ	3,834,900	1.5432	0.65	3,846,711	0.00027319	1,048
New Construction Industrial, Taxable At The Full Rate.	J	T	-	1.5432	1	-	0.00042029	-
Pipeline Taxable: Full	Р	T	8,135,000	1	0.9386	7,635,511	0.00025563	2,080
Multi-Residential Taxable: Full	M	T	4,009,000	1	1	4,009,000	0.00027235	1,092
School Rates).	R	G	2,117,000	1	1	2,117,000	0.00027235	577
Rate.	R	Р	-	1	1	-	0.00027235	-
Residential, Taxable At The Full Rate.	R	T	1,356,835,884	1	1	1,356,835,884	0.00027235	369,537
Managed Forest, Taxable At The Full Rate.	T	T	8,729,200	1	0.25	2,182,300	0.00006809	594
Aggregate Extraction	V	Т	225,700	1.255712	1	283,414	0.00034200	77
			\$ 1,806,110,100		:	1,561,547,234		425,213

2025 \$27.25 2024 \$28.67 Estimated increase in Residential Tax Rate % -5.0% \$ Value of increase per 100,000 Residential CVA -\$1.42

2025 Estimated Budget Requirer	425,290
Amount to be raised by taxes	425,290
Weighted Assessment	1,561,547,234
Tax Rate	0.00027235
Environmental Taxes per	
100,000 Residential	27.25



2025 Budget Summary 2nd Draft (4.99% increase)

Have it all. Right here.		0	0.03/4.01	T. (.)	Tax Levy	Prov/Fed Grant	DC's and/or Reserve	User Fees & Other	T
Summary 2025 1st Draft Budget	Operating	Operating	Capital	Total		Ordine	Funds	Revenue	Total
	% Net change								
Planning & ECD	over 2024 -25.4%	478,800	321,693	800,493	772,693		5.000	22,800	800,493
Building	-25.4% -4.7%	590,940	321,093	590,940	112,093		240,940	350,000	590,940
By-Law Enforcement	0.0%	2,000		2,000	-		2,000	330,000	2,000
Protective Services (Fire)	12.5%	1,284,030	1,621,000	2,905,030	1,655,114		1,159,291	90,625	2,905,030
Public Works	6.4%	2,542,080	2,619,302	5,161,382	3,015,226		2,049,456	96,700	5,161,382
Parks & Facilities Department	5.6%	1,668,405	1,782,505	3,450,910	1,895,006	1,083,634	2,049,430	472,270	3,450,910
Office of the CAO	7.1%	510,580	26,000	536,580	282,580	1,005,054	29,000	225,000	536,580
Office of the Clerk	6.1%	620,737	20,000	620,737	589,863		11,740	19,134	620,737
Finance & Information Techonology	6.1%	1,692,171	3,177,461	4,869,632	3,786,452		424,258	658,922	4,869,632
Capital Grant Applications (pending)	0.170	1,092,171	2,699,095	2,699,095	140,890	1,365,330	1,192,875	030,922	2,699,095
Consolidated Department Net Changes			2,099,093	2,099,093	140,090	1,303,330	1,192,073		2,099,090
Consolidated Department Net Changes	4.7 /0								-
Council	0.0%	215,515		215,515	215,515				215,515
Library Board Levies & Allocated Expenses	4.1%	389,749		389,749	381,749		8,000		389,749
Ganaraska, Kawartha & Otonabee Conservation	7.0%	125,087		125,087	125,087		3,300		125,087
Committee's of Council	-61.1%	65,940		65,940	19,250		25,000	21,690	65,940
Police Service Contract, Board & Community Policing	2.8%	1,575,851		1,575,851	1,553,151		25,500	22,700	1,575,851
Consolidated Other Services/Levy Changes		.,0.0,001		.,0.0,001	.,000,.01			22,.30	-
-	rojected Budget	11,761,885	12,247,056	24,008,941					_
Less: 2024 Capital Roll Overs		, ,	(1,006,729)	(1,006,729)					(1,006,729)
Less: Future Budget pre-approvals			(297,190)	(297,190)					(297,190)
		(250,000)	(237,130)	,	(250,000)				
Less: 2024 Operating Surplus (estimated)		(250,000)		(250,000)	(250,000)				(250,000)
	-			<u>-</u>	-				-
	Total Budget _	11,511,885	10,943,137	22,455,022					-
Unfunded Budget to be removed (Capital)				-	- 1	FI:: :		1 2012 0 11	- 11 2015 0 11
Contribution from Casino Reserve Rate Stabilization		-	-	-			dependencyas of t	ne 2013 Operating	Budget and the 2015 Capital
Contribution from Casino Reserve for Capital Requests		-	-	-		Budget.			
D : : : 0 : / (011DE)					- (500 400)	=00 too	4		
Provincial Grants (OMPF)		-	-	-	(580,400)	580,400	2025 OMPF allo	cation notice	(044 404)
Provincial Grants (OCIF-Formula-Based Funding)					(314,191)				(314,191)
Contribution to Future Infrastructure Reserve	(4i 4 4)				314,191				314,191
Ontario Lottery & Gaming Corp. (OLG) Revenues, 150 Slots ((esurriatea)				(350,000)				(350,000)
Contributions to Asset Replacement Reserve Loan					350,000				350,000
Canada Community Building Fund (prev FedGasTax Grant)					(328,025)				(328,025)
Contributions to Capital Roads Projects		540.540		-	328,025			07.000	328,025
Special Charges; Environmental Services and BIA Levy		540,510		540,510	443,290		-	97,220	540,510
Total (including Casino, Fed	d Gas⊺ax & BIA)_ -	12,052,395	10,943,137	22,995,539	14,045,466	3,029,364	5,147,560	2,077,061	22,995,539
Revenues		Operating	Capital	Total	4.99% Residentia	al Tax Rate Increa	ise		
General Tax Levy		8,180,905	4,117,351	12,298,264			al tax rate increase	e equals \$117,100	
Special Charges; Environmental Services and BIA Levy		443,290	-	443,290		,			
Provincial/Federal Grants		(347,599)	3,376,963	3,029,364					
Development Charges & Reserve Funds		1,698,737	3,448,823	5,147,560					
User Fees & Other Revenue	_	2,077,061		2,077,061					
	Total _	12,052,394	10,943,137	22,995,539					
Special Charges		E40.05-		#40.0	-			0.4.05-	E40.000
Environmental Levy		519,290	-	519,290	425,290			94,000	519,290
Millbrook BIA	-	21,220		21,220	18,000			3,220	21,220
	Total _	540,510	-	540,510	443,290	-	-	97,220	540,510

Planning and ECD

	2024 Approved Budget	2024 YTD Actual	2025 Proposed Budget	Budget Net Increase %
SUMMARY PLANNING & ECD				
Economic Development Administration	143,850.00	107,712.33	167,625.00	16.53%
Planning Administration	454,850.00	249,955.06	274,450.00	(39.66%)
Plan of Subdivision Applications	0.00	11,907.18	0.00	-
Site Plan Approval Applications	0.00	(9,166.65)	0.00	-
Source Water Protection	12,500.00	12,500.00	13,925.00	11.40%
Recreation Land (The Planning Act)	0.00	(3,000.00)	0.00	
Total Revenues:	(43,950.00)	(84,298.73)	(22,800.00)	(48.12%)
Total Expenses:	655,150.00	454,206.65	478,800.00	(26.92%)
Report Net	611,200.00	369,907.92	456,000.00	(25.39%)

Building and Bylaw

	2024 Approved Budget	2024 YTD Actual	2025 Proposed Budget	Budget Net Increase %
SUMMARY BUILDING				
Building Services Administration	(54,650.00)	(10,951.32)	(8,300.00)	(84.81%)
Ford Ranger (B1-11)	6,500.00	1,098.81	4,150.00	(36.15%)
Chevy Colorado Truck (B2-20)	3,150.00	2,168.52	4,150.00	31.75%
ON Building Code Act, Enforcement	45,000.00	7,683.99	0.00	
Total Revenues:	(619,944.00)	(487,915.82)	(590,939.52)	(4.68%)
Total Expenses:	619,944.00	487,915.82	590,939.52	(4.68%)

Building and Bylaw

SUMMARY BYLAW	2024 Approved Budget	2024 YTD Actual	2025 Proposed Budget	Budget Net Increase %
By-law Enforcement	0.00	409.82	0.00	
Total Revenues:	(6,000.00)	0.00	(2,000.00)	(66.67%)
Total Expenses:	6,000.00	409.82	2,000.00	(66.67%)
Report Net	0.00	409.82	0.00	

Protective Services

	2024 Approved	2024 YTD	2025 Proposed Budget	Budget Net Increase
SUMMARY PROTECTIVE SERVICES	<u>Budget</u>	Actual	Buaget	%
Fire Services Administration	499,710.00	401,160.33	599,980.00	20.07%
Fire Services Communication	37,384.00	37,384.00	64,625.00	72.87%
Fire Suppression	224,700.00	216,928.39	247,400.00	10.10%
Fire Servcies Training	89,950.00	66,044.77	96,350.00	7.12%
Fire Servcies Work Hours	121,200.00	56,715.51	87,100.00	(28.14%)
Fire Prevention/Public Education	4,850.00	4,260.94	4,850.00	-
New Fire Hall #1 (est. 2024)	0.00	0.00	28,875.00	-
52 King St. (Storage)	8,600.00	21,620.08	13,960.00	62.33%
Fire Hall #2 Maintenance	16,050.00	16,469.57	16,150.00	0.62%
Equipment Reserves	(60,716.00)	(104,216.84)	(80,715.00)	32.94%
Emergency Preparedness	5,350.00	2,558.10	4,130.00	(22.80%)
Total Revenues:	(137,450.00)	(132,134.79)	(135,125.00)	(1.69%)
Total Expenses:	1,084,528.00	851,059.64	1,217,830.00	12.29%
Report Net	947,078.00	718,924.85	1,082,705.00	14.32%

Protective Services

	2024 Approved Budget	2024 YTD Actual	2025 Proposed Budget	Budget Net Increase %
SUMMARY PROTECTIVE SERVICES	Budgot	7 totadi	<u> </u>	
Pumper 1 - 2017 (P1-17)	9,500.00	12,164.04	9,500.00	-
Pumper 2 - 2009 Class A (P2-09)	8,300.00	13,376.67	8,300.00	-
Tanker 4 - 2015 Tandem (T4-15)	5,600.00	12,079.79	6,100.00	8.93%
Tanker 1 - 2000 (T1-00)	4,300.00	2,446.05	5,500.00	27.91%
Rescue 1 - 2003 Van (R1-03)	7,000.00	6,400.97	7,500.00	7.14%
Unit 5 - 1988 Half Ton Truck (U5-89)	2,000.00	1,026.06	2,500.00	25.00%
Rescue 2 - 2000 Rapid Response (R2-00)	8,000.00	7,854.22	8,000.00	-
Car 1 - 2017 Ford Support Unit (C1-17)	4,900.00	5,720.60	5,900.00	20.41%
Tanker 2 - 2013 (T2-13)	2,500.00	15,405.75	6,500.00	160.00%
2016 UTV & Trailer	500.00	2,721.94	500.00	-
Car 3 - GMC Support Unit (C3-21)	5,400.00	4,514.95	5,900.00	9.26%
Total Revenues:	(50,000.00)	0.00	0.00	-
Total Expenses:	108,000.00	83,711.04	66,200.00	(38.70%)
Report Net	58,000.00	83,711.04	66,200.00	14.14%

Protective Services

SUMMARY PROTECTIVE SERVICES	2024 Approved Budget	2024 YTD Actual	2025 Proposed Budget	Budget Net Increase
Protective Services Net	947,078.00	718,924.85	1,082,705.00	14.32%
Protective Services Fleet Net	58,000.00	83,711.04	66,200.00	14.14%
Report Net	1,005,078.00	802,635.89	1,148,905.00	14.31%

	2024 Approved Budget	2024 YTD Actual	2025 Proposed Budget	Budget Net Increase %
SUMMARY PW SOLAR				
Solar - 920 Larmer Line	(2,305.87)	31.29	(4,180.00)	81.28%
Solar - 1256 Syer Line	(2,105.87)	(1,875.53)	(3,980.00)	89.00%
Solar - 1470 County Rd. 10	(855.87)	(2,366.51)	(2,730.00)	218.97%
Solar - 25 Centennial Lane	(1,455.87)	(2,054.34)	(3,330.00)	128.73%
Solar - 988 County Rd. 10	(1,855.87)	(2,441.65)	(3,730.00)	100.98%
Solar - 415 County Rd. 21	(1,955.87)	(1,826.57)	(3,830.00)	95.82%
Solar - Tapley 1/4 Line	(1,355.87)	4,641.40	(3,230.00)	138.22%
Solar - 1047 Mounty Pleasant Rd.	(1,655.87)	(2,506.06)	(3,490.00)	110.77%
Total Revenues:	(44,700.00)	(41,695.26)	(44,700.00)	-
Total Expenses:	31,153.04	33,297.29	16,200.00	(48.00%)
Report Net	(13,546.96)	(8,397.97)	(28,500.00)	110.38%

	2024 Approved Budget	2024 YTD Actual	2025 Proposed Budget	Budget Net Increase %
SUMMARY PW OPERATING				
Non-Residential Well Protective Inspection/Control	1,300.00	91.59	1,300.00	-
Roads and Environmental Services Adminstration	1,282,427.00	535,602.27	1,446,375.00	12.78%
PW Operations Center & Storage (est. 2023)	44,724.00	53,549.80	43,825.00	(2.01%)
Bridges and Culverts	15,000.00	19,604.28	17,000.00	13.33%
Road-side Maintenance	52,000.00	277,073.30	62,000.00	19.23%
Road Hard Top Maintenance	156,000.00	205,258.75	153,500.00	(1.60%)
Road Loose Top Maintenance	95,000.00	148,159.71	115,000.00	21.05%
Road Safety Devices and Signs	46,500.00	56,801.40	39,500.00	(15.05%)
Winter Control	223,150.00	186,064.38	208,300.00	(6.65%)
Street Lighting	24,000.00	27,937.55	31,950.00	33.13%
Storm Water Management Ponds (5)	15,000.00	3,907.58	15,000.00	-
Township Pit #1 (Larmer Line)	3,000.00	0.00	3,000.00	-
Wilson's Pit	3,500.00	(1,039.93)	3,500.00	-
Township Pit #2 (Millbrook)	500.00	0.00	500.00	-
Crossing Guards	27,000.00	21,298.68	30,100.00	11.48%
Site Alternation Applications	0.00	(3,600.00)	0.00	
Total Revenues:	(65,000.00)	(35,056.77)	(72,000.00)	10.77%
Total Expenses:	2,054,101.00	1,565,766.13	2,242,850.00	9.19%
Report Net	1,989,101.00	1,530,709.36	2,170,850.00	9.14%

	2024 Approved Budget	2024 YTD Actual	2025 Proposed Budget	Budget Net Increase %
SUMMARY PW VEHICLES				
General Public Works Fleet	170,000.00	206,279.80	135,000.00	(20.59%)
JD Backhoe (37-15)	5,580.00	4,714.65	6,000.00	7.53%
2012 Dodge Truck @ Cavan Yard (4-12)	2,350.00	381.20	1,000.00	(57.45%)
International Dump (WATER TRUCK) (11-05)	4,950.00	1,418.63	5,000.00	1.01%
International Dump Plow & Wing (14-18)	15,990.00	17,661.78	11,650.00	(27.14%)
International Tandem Dump/Plow/Sander (18-20)	8,465.00	9,098.25	10,190.00	20.38%
Culver Steamer	650.00	0.00	650.00	-
2002 J.C. Float	2,920.00	2,275.48	2,600.00	(10.96%)
International Tandem Dump/Plow/Sander (15-20)	5,900.00	13,753.53	9,090.00	54.07%
Dodge Ram 1500 Truck (2-16)	2,190.00	3,723.62	4,590.00	109.59%
John Deere Grader (31-10)	0.00	457.72	0.00	-
JCB Loader (36-20)	5,900.00	7,479.20	5,700.00	(3.39%)
MT7 Trackless Plow (35-18)	7,180.00	2,419.65	7,090.00	(1.25%)
2012 Brush Chipper	4,870.00	2,275.63	4,600.00	(5.54%)
International Tandem Truck (17-22)	2,850.00	4,945.89	5,850.00	105.26%
International Tanden Plow (19-07)	3,895.00	4,831.36	4,650.00	19.38%
Single Axle International Truck (10-17)	6,690.00	3,194.79	7,350.00	9.87%
2021 Chev Silverado Truck (1-21)	1,590.00	1,864.79	4,890.00	207.55%
International Dump Plow & Wing (16-13)	10,400.00	10,081.49	7,400.00	(28.85%)
Rubber Tire Excavator (34-21)	13,270.00	11,763.43	15,800.00	19.07%
International Tandem Truck (20-17)	6,940.00	9,795.49	14,150.00	103.89%
Ford F-250 Pick Up (3-19)	6,740.00	5,852.69	7,790.00	15.58%
2022 Chev Silverado @ Cavan Yard (5-22)	1,090.00	260.69	1,600.00	46.79%
Caterpillar Grader (31-23)	3,170.00	5,881.99	3,340.00	5.36%
MT7 Trackless Plow & Sander (38-23)	1,820.00	1,024.56	2,300.00	26.37%

	2024 Approved Budget	2024 YTD Actual	2025 Proposed Budget	Budget Net Increase %
New International Tandem (16-25) Total Revenues:	0.00	0.00	4,750.00	
Total Expenses:	295,400.00	331,436.31	283,030.00	(4.19%)
Report Net	295,400.00	331,436.31	283,030.00	(4.19%)

	2024 Approved Budget	2024 YTD Actual	2025 Proposed Budget	Budget Net Increase %
SUMMARY PW ENVIRONMENTAL				
Case Backhoe (33-91)	1,800.00	414.22	2,340.00	30.00%
Environmental Services	(111,600.00)	(67,038.55)	(93,525.00)	(16.20%)
Organic Kitchen Waste Program	109,800.00	66,624.33	91,185.00	(16.95%)
Total Revenues:	(520,745.00)	(440,291.75)	(519,290.00)	(0.28%)
Total Expenses:	520,745.00	440,291.75	519,290.00	(0.28%)

	2024 Approved Budget	2024 YTD Actual	2025 Proposed Budget	Budget Net Increase %
SUMMARY PUBLIC WORKS DEPARTMENT				
Public Works Solar	(13,546.96)	(8,397.97)	(28,500.00)	110.38%
Public Works Operations	1,989,101.00	1,530,709.36	2,170,850.00	9.14%
Public Works Vehicles	295,400.00	331,436.31	283,030.00	(4.19%)
Total Revenues:	(630,445.00)	(517,043.78)	(635,990.00)	0.88%
Total Expenses:	2,901,399.04	2,370,791.48	3,061,370.00	5.51%
Report Net	2,270,954.04	1,853,747.70	2,425,380.00	6.80%

Parks and Facilities

	2024 Approved Budget	2024 YTD Actual	2025 Proposed Budget	Budget Net Increase %
SUMMARY PARKS AND FACILITIES				
Health and Safety	18,000.00	10,830.31	18,000.00	-
Municipal Office Building	223,680.00	211,312.97	228,385.00	2.10%
Maple Leaf Park	16,250.00	16,759.58	16,250.00	-
Parks and Property	228,740.00	243,813.76	219,415.00	(4.08%)
Whitfield Landing	1,000.00	814.51	1,000.00	-
1256 Syer Line	2,100.00	436.78	2,100.00	-
Moncrief Line	0.00	238.36	(3,570.00)	-
3 & 5 Centre Street	0.00	(4,000.00)	0.00	-
Parks (& Public Works) Millbrook Depot	12,699.00	8,906.03	12,780.00	0.64%
Bruce Johnston Library	17,450.00	15,101.15	14,990.00	(14.10%)
Old Millbrook School	38,670.00	31,904.85	36,000.00	(6.90%)
Lions Den	9,000.00	6,256.10	9,135.00	1.50%
Millbrook Arena	18,440.00	1,883.42	20,730.00	12.42%
New Community Center (est. 2019)	509,558.00	425,476.89	586,680.00	15.14%
Total Revenues:	(525,900.00)	(524,073.56)	(472,270.00)	(10.20%)
Total Expenses:	1,621,487.00	1,493,808.27	1,634,165.00	0.78%
Report Net	1,095,587.00	969,734.71	1,161,895.00	6.05%

Parks and Facilities

	2024 Approved Budget	2024 YTD Actual	2025 Proposed Budget	Budget Net Increase %
SUMMARY PARKS AND FACILITIES VEHICLES				
Bobcat (prev. PW 40-01)	1,000.00	469.98	1,000.00	-
2021 GMC Sierra (3-02)	6,660.00	7,233.66	7,160.00	7.51%
2021 Ford F150 (3-03)	6,660.00	3,190.43	6,660.00	-
Massey 23GL Tractor	1,000.00	630.11	1,400.00	40.00%
2014 Dodge Ram (3-04)	6,360.00	3,870.73	6,360.00	-
2022 Chev Silverado (3-05)	6,660.00	6,002.78	6,660.00	-
Olympia Resurfacer	5,000.00	5,185.07	5,000.00	
Total Revenues:				
Total Expenses:	33,340.00	26,582.76	34,240.00	2.70%
Report Net	33,340.00	26,582.76	34,240.00	2.70%

Parks and Facilities

	2024 Approved Budget	2024 YTD Actual	2025 Proposed Budget	Budget Net Increase %
SUMMARY PARKS AND FACILITIES				
Parks and Facilities Operating	1,095,587.00	969,734.71	1,161,895.00	6.05%
Parks and Facilities Vehicles	33,340.00	26,582.76	34,240.00	2.70%
Total Revenues:	(525,900.00)	(524,073.56)	(472,270.00)	(10.20%)
Total Expenses:	1,654,827.00	1,520,391.03	1,668,405.00	0.82%
Report Net	1,128,927.00	996,317.47	1,196,135.00	5.95%

Chief Administrative Officer

	2024 Approved Budget	2024 YTD Actual	2025 Proposed Budget	Budget Net Increase %
SUMMARY CAO				
Human Resources	25,800.00	36,990.65	38,775.00	50.29%
Investment & Capital Gains	(205,000.00)	(205,000.00)	(225,000.00)	9.76%
CAO Administration	413,750.00	376,511.45	437,705.00	5.79%
Millbrook & District Food Share	2,500.00	2,500.00	2,550.00	2.00%
Millbrook Fair	2,500.00	2,500.00	2,550.00	2.00%
Total Revenues:	(250,000.00)	(224,650.53)	(254,000.00)	1.60%
Total Expenses:	489,550.00	438,152.63	510,580.00	4.30%
Report Net	239,550.00	213,502.10	256,580.00	7.11%

Clerks

	2024 2024 Approved YTD Budget Actual		2025 Proposed Budget	Budget Net Increase %
SUMMARY CLERKS	<u> </u>	Actual	<u> </u>	70
Corporate Insurance	201,853.00	199,465.27	213,963.00	6.00%
Cavan Monaghan Self Insurance	10,000.00	5,243.54	10,000.00	-
User Group Insurance	80.00	(4,157.01)	0.00	-
Clerk Administration	304,410.00	286,464.27	330,930.00	8.71%
Freedom of Information (FOI)	6,000.00	6,295.11	0.00	-
Marriage/Civil Licencing	(2,000.00)	(10,201.06)	(3,500.00)	75.00%
Elections	5,000.00	0.00	5,000.00	-
Cemeteries	15,000.00	15,000.00	18,000.00	20.00%
Dog Control	12,840.00	5,429.78	12,870.00	0.23%
Livestock Loss	1,600.00	2,517.92	1,600.00	-
Accessibility Plan	1,000.00	0.00	1,000.00	
Total Revenues:	(31,740.00)	(35,318.34)	(30,874.00)	(2.73%)
Total Expenses:	587,523.00	541,376.16	620,737.00	5.65%
Report Net	555,783.00	506,057.82	589,863.00	6.13%

Council

	2024 Approved Budget	2024 YTD Actual	2025 Proposed Budget	Budget Net Increase %	
SUMMARY COUNCIL					
Council Governance	5,000.00	73.34	2,000.00	(60.00%)	
Council - Mayor	64,600.00	59,575.56	65,900.00	2.01%	
Council - Deputy Mayor	43,800.00	44,352.38	44,120.00	0.73%	
Council - Ward 1	30,000.00	25,289.21	30,200.00	0.67%	
Council - Ward 2	34,700.00	32,097.88	34,970.00	0.78%	
Council - Ward 3	37,400.00	36,249.32	38,325.00	2.47%	
Total Expenses:	215,500.00	197,637.69	215,515.00	0.01%	
Report Net	215,500.00	197,637.69	215,515.00	0.01%	

Committee, Boards and Authorities

	2024 2024 Approved YTD Budget Actual		2025 Proposed Budget	Budget Net Increase %
SUMMARY COMMITTEE, BOARDS AND				
Library Board Requisition	359,723.00	355,764.58	381,749.44	6.12%
Ganaraska Conservation Authority Requisition	4,865.56	4,865.56	4,992.00	2.60%
Kawartha Conservation Authority Requisition	6,943.00	6,942.99	7,174.00	3.33%
Otonabee Region Conservation Authority Requisition	105,092.00	102,478.65	112,921.00	7.45%
Millbrook Valley Trails	6,500.00	4,965.42	6,800.00	4.62%
Committee of Adjustment	2,000.00	1,125.00	2,000.00	-
MRHAC Revitalization & Heritage Advisory	6,000.00	162.82	3,450.00	(42.50%)
Sustainability Advisory Committee	35,000.00	7,413.15	15,000.00	(57.14%)
Millbrook Business Improvement Area	0.00	(0.20)	0.00	
Total Revenue:	(62,550.00)	(25,510.20)	(54,690.00)	(12.57%)
Total Expenses:	588,673.56	507,968.17	580,776.44	(1.34%)
Report Net	526,123.56	482,457.97	526,086.44	(0.01%)

Finance and IT

	2024 2024 Approved YTD Budget Actual		2025 Proposed Budget	Budget Net Increase %
SUMMARY FINANCE & IT				
Information Technology/Telecommunication	146,863.00	163,528.08	149,779.00	1.99%
Low Income Disabled Refund	1,800.00	993.30	1,800.00	-
Working Capital Interest	(65,210.00)	(53,213.78)	(64,200.00)	(1.55%)
Retirement - Corporate Administered Benefits	400.00	(383.90)	0.00	-
Corporate Adminstration	3,800.00	3,654.81	3,880.00	2.11%
Finance	621,080.00	542,373.27	665,639.00	7.17%
Tax Collections, Arrears & Doubtful Accounts	200.00	(360.24)	220.00	10.00%
Cavan Monaghan Own Taxation	(384,000.00)	(417,812.39)	(413,800.00)	7.76%
Pubilc Works & Parks Millbrook Depot (est. 2022)	24,640.00	56,000.00	28,588.00	16.02%
PW Operations Centre & Storage (est. 2023)	72,200.00	159,500.00	83,785.00	16.05%
Fire Station #1 (est. 2024)	101,650.00	0.00	188,000.00	84.95%
Total Revenue:	(776,397.00)	(590,779.20)	(1,048,480.00)	35.04%
Total Expenses:	1,299,820.00	1,045,058.35	1,692,171.00	30.19%
Report Net	523,423.00	454,279.15	643,691.00	22.98%

Police Services Contract

	2024 2024 Approved YTD Budget Actual		2025 Proposed Budget	Budget Net Increase
SUMMARY POLICE SERVICES				
Police Services Contract	1,508,657.00	1,490,565.51	1,551,151.00	2.82%
Community (Policing) Safety Volunteers	2,000.00	60.24	2,000.00	
Total Revenue:	(6,243.00)	(5,713.00)	(22,700.00)	263.61%
Total Expenses:	1,516,900.00	1,496,338.75	1,575,851.00	3.89%
Report Net	1,510,657.00	1,490,625.75	1,553,151.00	2.81%

Township of Cavan Monaghan 2025 Actual to Budget - Revenue and Expense For the Twelve Months Ending

Water/Wastewater

Wate	er/wastewater			
	2024 Approved Budget	2024 YTD Actual	2025 Proposed Budget	Budget Net Increase %
SUMMARY WATER/WASTEWATER			_	
Water Wastewater Administration	234,526.00	119,054.88	433,772.96	84.96%
Water & Wastewater Debentures	180,000.00	137,506.33	180,000.00	-
Pumping Station	8,600.00	17,917.80	10,255.00	19.24%
Millbrook Wastewater Plant	517,855.00	473,040.07	382,575.00	(26.12%)
Wastewater Collection System	10,000.00	0.00	10,150.00	1.50%
Contribution to/from Water Revenue	0.00	518,956.43	0.00	-
Contribution to/from Wastewater Revenue	628,672.00	584,033.14	680,438.87	8.23%
Wastewater Revenue	(1,133,656.00)	(1,221,942.37)	(1,150,675.00)	1.50%
Water Revenue	(701,664.00)	(787,216.95)	(731,416.83)	4.24%
Water & Wastewater Other Income	0.00	(3,750.00)	(1,375.00)	-
Millbrook Water - Distribution System	35,000.00	20,325.36	32,450.00	(7.29%)
Millbrook Water - Treatment & Supply	143,567.00	109,965.33	63,475.00	(55.79%)
Millbrook Water - Standpipe Tower	8,675.00	8,029.04	11,650.00	34.29%
Sysco Oper. Wastewater Agreement	0.00	3,694.06	0.00	-
Booster Pumping Station	20,125.00	18,667.44	21,825.00	8.45%
Kawartha Downs Wastewater Agreement	0.00	9,273.22	0.00	-
Water and Wastewater Capacity Monitoring	60,000.00	7,317.68	60,000.00	-
WWW 1/2 Ton Truck (1-24)	3,700.00	551.58	3,725.00	0.68%
2025 New 1/2 Ton Truck (2-25)	0.00	0.00	3,725.00	-
Bulk Water Sale	(15,400.00)	(15,423.04)	(10,575.00)	(31.33%)
Total Revenues:	(1,650,148.00)	(1,925,214.74)	(1,650,455.96)	0.02%
Total Expenses:	1,650,148.00	1,925,214.74	1,650,455.96	0.02%



The Township of Cavan Monaghan Capital Requests in 2025

2nd Draft (including 2024 roll-overs)

Capital Item Requested	Requested Purchases	Reserve/ Other Funding Available	Transfers Specific Reserves	2024 Roll Overs	Transfers Asset Replacement Reserve	Future Budget pre-approvals	Adjusted Total
Chief Administrative Officer							
Corporate Strategic Plan (50k RSV), rollover	\$26,000			(\$26,000)			\$0
Total Chief Administrative Officer_	\$26,000	\$0	\$0	(\$26,000)	\$0	\$0	\$0
			2	2024 Capital Request A	Adjusted Total (Chief)	Administrative Officer)	\$0
Finance							
Asset Management, Policy & Reporting - Bill 6, O.Reg 588/17, rollover	\$25,997			(\$25,997)			\$0
Asset Management Reserve, O.Reg 588/17 (Municipal Infrastructure)	Ψ20,007	.		(\$20,007)	\$2,952,902	100% YE2023 Depreciation	
Development Charges Study, 5 year update	\$33,200	(\$33,200)	DC		\$2,002,002		\$0
Total Finance	\$59,197	(\$33,200)	\$0	(\$25,997)	\$2,952,902	\$0	\$2,952,902
			·	2024	Capital Request Adj	iusted Total (Finance)	\$2,583,057
Information Technology							
	¢56,000			(\$EC 020)			ФО.
Network, Server, Switches & IT Infrastructure, rollover IT Modernization Plan, MMP Grant II (MNP), rollover	\$56,028			(\$56,028)			\$0 \$0
IT & Service Modernization Plan, MMP Grant I (MNP), rollover	\$30,579 \$25,000			(\$30,579) (\$25,000)			\$0 \$0
Hardware Replacement Program & Upgrades	\$41,455			(\$19,869)			\$21,586
Facility Recreation Management Software	\$7,300	(\$1,500)	MMAH RSV	(ψ19,009)			\$5,800
Postage Machine (Neopost)	\$5,000	(ψ1,500)	11 11 11 10 1				\$5,000
Total Information Technology	\$165,362	(\$1,500)	\$0	(\$131,476)	\$0	\$0	\$32,386
37_	¥1111,000	(+ 1,000)		(4.0.,)		st Adjusted Total (IT)	\$13,325
Diamaina Buildina 9 FCD (Francousia Community Baselouse	4\						
Planning, Building & ECD (Economic Community Developm	•			(000 540)			•
2019-2022 CIP Incentives, rollover	\$39,543			(\$39,543)			\$0
CIP Incentives, rollover	\$40,000			(\$15,000)			\$25,000
Baxter Creek Floodplain SPA (Special Policy Area)	\$40,000 \$150.000			(\$30,000)			\$10,000
Planning and Engineering Studies (Employment Lands) Station Park Sign	,			(\$7,000)			\$150,000 \$7,000
Website Gov Stack Migration	\$14,000 \$23,150	(\$5,000)	MMAH RSV	(\$7,000)			\$18,150
TSF to RSV - Cavan Monaghan Zoning By-Law (126k RSV, FPD 2027)	Ψ 2 3, 130	(\$5,000) [\$5,000				\$5,000
TSF to RSV - Official Plan (145k RSV, FPD 2026)			\$10,000				\$10,000
Total Planning, Building & ECD	\$306,693	(\$5,000)	\$15,000 \$15,000	(\$91,543)	\$0	\$0	\$225,150
Total Flamming, Bullating & 200 _	4000,000	(40,000)	ψ.ο,σσσ	2024 Capital Request			\$40,000
					,	g, 244g & 200)	7.0,000
Parks and Facilities							
Tsf to RSV - Parkland General Reserve Fund		4	\$117,100				\$117,100
Old Millbrook School - 2020 ICIP Grant approved Aug 2021 (R/04/11/19/13)	\$511,750	(ψοι ο,Σοο)	ICIP	(\$104,084)			\$32,400
Millbrook Arena - 2020 ICIP Grant approved March 2021 (P&F 2019-15)	\$966,000	(\$708,368)	ICIP	(\$196,452)			\$61,180
Community Center Furniture, Fixtures & Equipment (CMCC), rollover	\$46,655		****	(\$46,655)			\$0
Tsf to RSV - Demolition of the Millbrook Arena (100k RSV)			\$100,000				\$100,000
Tsf to RSV - 2014 Dodge Ram PR-03 replacement, (10k RSV, FPD 2028)			\$10,000				\$10,000
Tsf to RSV - Olympia Ice Resurfacer, (10k RSV, FPD 2029)			\$10,000				\$10,000
Tsf to RSV - Bell Restoration (FPD 2028)	\$5,000		\$1,000				\$1,000 \$5,000
David Suzuki Foundation's Butterfly Project MVT Bridge @ OMS	\$5,000 \$15,000						\$5,000 \$15,000
Total Parks & Facilities	\$1,544,405	(\$1,083,634)	\$238,100	(\$347,191)	\$0	\$0	\$351,680
Total Parks & Lacilities_	Ψ1,544,405	(₩1,000,004)	Ψ230,100	. , ,		tal (Parks & Facilities)	\$464,971
				2024 Capitai	roquest Aujusted 10	iai (i aino a i aoinaeo)	Ψ+0+,371



The Township of Cavan Monaghan Capital Requests in 2025

2nd Draft (including 2024 roll-overs)

Capital Item Requested	Requested Purchases	Reserve/ Other Funding Available	Transfers Specific Reserves	2024 Roll Overs	Transfers Asset Replacement Reserve	Future Budget pre-approvals	Adjusted Total
Productive Complete (Fire)							
Protective Services (Fire)	*	(\$80,000)	FF		(4.4)		
Replace-1989 Chev 1/2 Ton Grass Fire Unit U5-89 (80k RSV, R/O 2024)	\$135,000		<u></u>	(\$44,418)	(\$10,582)		\$0
Repeater and Communication Upgrades, (47k RSV, FPD 2025) Bunker Gear	\$75,000 \$35,000	(\$75,000) E	.C		(\$26.0E0)		\$0 \$8.050
Back Up Generator Station 2	\$35,000 \$17,000				(\$26,950) (\$13,090)		\$8,050 \$3,910
Fire Hoses	\$17,000				(\$13,090)		\$3,450
Tsf to RSV-SCBA Units	Ψ10,000		\$27,000		(ψ11,550)		\$27,000
Replace-2000 GMC Tanker #T1-00, (482k RSV, FPD 2026) preapproved PW2004-X>	\$842,000	(\$482,000) TE			(\$75,314)	(\$142,343)	\$142,343
1	. ,	(\$402,000)	E		V. /	(, , ,	
Replace-2003 Chevy C5500 Rescue Truck #R1-03, (267k RSV, FPD 2026) preap	\$450,000	(\$267,000) E	<u> </u>		(\$73,305)	(\$54,847)	\$54,848
Tsf to RSV-SRU Team Training, (40k RSV, FPD 2026)			\$5,000				\$5,000
Tsf to RSV-2000 Ford F550 Rescue Truck #R2-00, (128k RSV, FPD 2027)			\$20,000				\$20,000
Total Protective Services _	\$1,569,000	(\$904,000)	\$52,000	(\$44,418)	(\$210,791)	(\$197,190)	\$264,601
				2024 Capital Request	Adjusted Total (Prote	ctive Services - Fire)	\$255,818
Roads and Environmental Services							
Public Works Operation Centre, Fuel System, rollover	\$25,047	.	_	(\$25,047)			\$0
Street Light Replacement, rollover	\$72,120	(\$20,000)	OC	(\$52,120)			\$0
International Tandem, PW2023-04 (pre-approved, delivery Spring/Summer 2025)	\$365,135	(\$120,000)	o <mark>C</mark>	(\$245,135)			\$0
Pre-Engineering Cost	\$30,000	<u>.</u>	-	(\$12,802)			\$17,198
Hot Mix Paving (Various Roads)	\$300,000	(\$04,400)	CCBF		(\$215,600)		\$0
Sharpe Line (Surface Treatment)	\$54,202	(\$15,249)	OCIF+ CCBF		(\$38,953)		\$0
Wilson Line (Surface Treatment)	\$90,336	(\$25,415)	OCIF CCBI		(\$64,921)		\$0
Hutchison Line (Surface Treatment)	\$48,556	(\$13,660)	OCIF		(\$34,896)		\$0
Hillview Drive (Surface Treatment) w Cty of Ptbo	\$60,977	(\$39,066)	\$27k w County + C	OCIF	(\$21,911)		\$0
Skiview Road (Surface Treatment)	\$24,842	(\$6,989)	OCIF		(\$17,853)		\$0
Zion Line (Surface Treatment)	\$60,975	(\$17,154)	OCIF		(\$43,821)		\$0
Howden 1/4 Line (Surface Treatment)	\$42,910	(\$12,072)	OCIF		(\$30,838)		\$0 \$0
Brown Line (Surface Treatment)	\$54,202 \$360,000	(\$15,249) \ (\$360,000) \	OCIF		(\$38,953)		\$0 \$0
Slurry Seal (extend road life 5 yrs) Frederick Street Reconstruction	\$300,000	(\$300,000)	OCIF				\$0 \$0
Sidewalks (Fredrick Street)	\$90,000	(\$65,745)	OCIE		(\$24,255)		\$0 \$0
Intersection Replacement w Cty of Ptbo (TBD)	\$50,000	(\$25,000)	CCBF	(\$5,000)	(\$24,233)		\$20,000
Brookside Street Reconstruction (Phase II) (preapproved PW-2024-22)	\$125,000	7	50% w/County	(ψυ,υυυ)	(\$89,833)		\$35,167
Crack Seal	\$25,000		50% W/County		(ψου,σου)		\$25,000
County Road 10 EA, Traffic Modelling (collab w County)	\$25,000	(\$25,000) 🛌					\$0
Replace - 1991 Case Backhoe 33-91 (DC 5.3.1 T5-5 #3)	\$240,000	(\$185,198) ▶ [OC		(\$54,802)		\$0
Replace - Pickup Truck 4-12	\$75,000	\ \ \ \ \ \ \ \ \ \ \ \ \ \ \ \ \ \ \	C		(\$22,623)		\$52,377
Tsf to RSV - Roadside Mower (FPD 2028)			\$100,000				\$100,000
Total Roads and Environmental	\$2,519,302	(\$1,330,197)	\$100,000	(\$340,104)	(\$699,259)	\$0	\$249,742
			2024 0	Capital Request Adjuste	ed Total (Roads & Env	ironmental Services)	\$523,694



The Township of Cavan Monaghan Capital Requests in 2025

2nd Draft (including 2024 roll-overs)

Transfers Asset

Capital Item Requested	Requested Purchases	Other Funding Available	Specific Reserves	2024 Roll Overs	Replacement Reserve	Future Budget pre-approvals	Adjusted Total
	Total Project Cost	Reserve/ Other Funding Available	Transfers Specific Reserves	Grant Application (pending)	Transfers Asset Replacement Reserve	Future Budget pre-approvals	Adjusted Total
Grant Applications submitted (pending approval)							
Active Living and Wellbeing program for Seniors (SALC)	\$80,000			(\$50,010)			\$29,990
Connection to Community Amenities @ OMS (EAF)	\$44,345	√ F	E	(\$33,445)			\$10,900
NEW-Station 2 Exhaust System (FPG), (55k RSV, FPD 2025)	\$31,000	(\$21,000)		(\$10,000)			\$0
Fallis Line East Road Extension (HECSS) (DC 5.3.1 T5-4 #9) FPD 2026	\$2,543,750	(ψ1,171,070)	C + Developer	(\$1,271,875)		(\$100,000)	\$0
Total Grant Applications	\$2,699,095	(\$1,192,875)	\$0	(\$1,365,330)	\$0	(\$100,000)	\$40,890
					Tota	al Capital Requests	\$12,247,056
In 2025, approximately every 1% residential tax rate increase equals \$117,100						4 Capital Roll Over	(\$1,006,729)
						Year pre-approvals	(\$297,190)
					Total 2025 Cap	ital Expenditures	\$10,943,137
				Less	: Asset Replacemen	t Reserve Funding	(\$910,050)
					Less: Reserves and	d/or Other Funding	(\$4,550,406)
						olications (pending)	(\$1,365,330)
					Net 2025 Capit	al Expenditures	\$4,117,351
					Net 2024	Capital Expenditures	\$3,877,540
		<u> </u>	unding Sources;				
			As	sset Replacement Res	•	,	\$2,952,902
					ests funded through the		\$1,164,449
				lotai	Capital Funded throug	n wunicipar rax Levy	\$4,117,351

Reserve/

Transfers



The Township of Cavan Monaghan Water & Wastewater Capital Requests in 2025 2nd Draft

Capital Item Requested		Requested Purchases	Reserve/ Other Funding Available	2024 Roll Overs	Future Budget		Transfer to/from W & WW Reserve
Water Distribution System							
Booster Station Pump Upgrades, DC 11, rollover	\$	50,000		(\$50,000)		\$	-
Advanced Metering Infrastructure Software, DC 3, rollover	\$	140,000	(\$140,000)	(, , ,		\$	-
Hydrogeological Study for 4th Drinking Well (78 King St W), DC 6, rollove	\$	149,002	(\$149,002)			\$	-
Bulk Water Station Upgrade, rollover	\$	60,000		(\$60,000)		\$	-
Booster Station Fence, rollover	\$	25,000		(\$25,000)		\$	=
Reconstruction of watermain - Frederick Street	\$	450,000				\$	450,000
Water Rates Study User Fees	\$	15,000				\$	15,000
Tools and Equipment	\$	15,000				\$	15,000
PSD CityWide Maintenance Manager	\$	50,000				\$	50,000
Pickup Truck (50% Water, 50% WWW)	\$	34,000				\$	34,000
Water Meter Replacement Program	\$	20,000				\$	20,000
Total Water Distribution System	\$	1,008,002	(\$289,002)	(\$135,000)	\$0	\$	584,000
Total Water Capital	\$	1,008,002	(\$289,002)	(\$135,000)	\$0	\$	584,000
Wastewater Collection System Sewer Flow Monitoring, rollover Collection System Maintenance, rollover Sump Pump Program, rollover Wet Well Flow Meter Upgrades Sand Filter Replacement - WWTP WWW Rates Study User Fees Replacement Portable Generator Sewer Needs Study Pickup Truck (50% Water, 50% WWW) Tools and Equipment Sanitary Lateral Replacement - Frederick St Wastewater Collection System Total Wastewater Capital		50,000 50,000 50,000 40,000 25,000 15,000 100,000 34,000 15,000 100,000 499,000	\$0 \$0	(\$50,000) (\$50,000) (\$50,000) (\$150,000)	\$0 \$0	\$\$\$\$\$\$\$\$\$\$ \$	40,000 25,000 15,000 100,000 20,000 34,000 15,000 100,000 349,000
Total Weter and Westernator Canital	_	4 507 000	(\$200,000)	(#20E 000)	60	•	022.000
Total Water and Wastewater Capital	<u>*</u>	1,507,002	(\$289,002)	(\$285,000)	\$0	\$	933,000
Grant Applications submitted (pending approval)		otal Project Cost	Reserve/ Other Funding Available	Grant Application (pending)	Future Budget	•	Transfer to/from W & WW Reserve
New Water Storage Pipe and Distribution (HEWSF-r2)	<u> </u>	18,395,000		(\$13,428,350)	(\$4,837,650)	\$	129,000
Total Grant Applications	<u>\$</u>	18,395,000	\$0	(\$13,428,350)	(\$4,837,650)	\$	129,000

Total Capital Requests	19,902,002
Less: 2024 Capital Roll Over	(\$285,000)
Less: Future Year pre-approvals	(\$4,837,650)
Total 2025 Capital Expenditures	14,779,352
Reserve/Other Funding to Offset Capital Less: Grant Applications (pending)	(\$13,428,350)
Net 2025 Capital Expenditures	1,062,000

The Township of Cavan Monaghan Summary of Use of Reserve and Reserve Funds 2023 Year End Balance (Audited)

		Audited	2023 Budg	jet Estimates	Audited
Reserves & Reserve Funds		31-Dec-22	Additions	Withdrawals	31-Dec-23
Committed Reserves					
Committe Committed Reserves 1907 Building Services Reserve (Building Code Act, 1992)	Building	¢702.006		(0000 040)	¢526.067
1929 Capital Roll Over (Prior Year)	General	\$793,886 \$1,302,822	\$5,556,328	(\$266,919) (\$5,362,936)	\$526,967 \$1,496,214
1930 Operating Roll Over (Prior Year)	General	\$498,232	\$609,501	(\$498,232)	\$609,501
1902 Springville & Ebenezer Cemetery Reserve	General	\$26,030	*****	(+ :==,===)	\$26,030
1913 Solar Disposal	General	\$24,000	\$2,500		\$26,500
1935 Fire Recovery Reserve	Fire	\$9,312			\$9,312
1938 Water Reserve (SWSSA, 2002)	Water	\$2,197,699	\$1,186,395	(\$1,242,756)	\$2,141,338
1939 Wastewater Reserve (SWSSA, 2002)	ww	\$1,961,431	\$807,564	(\$663,962)	\$2,105,033
1943 Parkland Reserve Fund (City of Peterborough)	ECD -	\$42,875		\$0	\$42,875
Total Committed Reserves Designated Reserves	-	\$6,856,286	\$8,162,288	(\$8,034,805)	\$6,983,769
1900 General Working Fund	General	\$636,480	\$522,732	(\$570,402)	588,809
1951 Asset Replacement Reserve	Conordi	\$15,152,693	\$5,609,813	(\$2,434,201)	\$18,328,305
Less: Infrastructure Loan (Solar Units)	General	(\$67,050)	\$5,609,613	(\$2,434,201)	(\$16,273)
Less: Loan (\$1M CMCC Community Fundraising)	General	(\$181,005)	ψου,ππ		(\$181,005)
Net Asset Replacement Reserve	e General	\$14,904,638		_	\$18,131,027
1950 Lottery Funds (OLG) Reserve				_	
Less: OLG Revenues (T-PW-22-03 OpCntr)	General	(\$33,598)	\$330,078	(\$296,480)	\$0
Less: CMCC Internal Loan (\$2.4M Construction	∃General	(\$1,595,469)	\$296,480	_	(\$1,298,989)
Net Lottery Funds Reserve		(\$1,629,067)		_	(\$1,298,989)
1906 Police Stabilization Reserve	General	\$42,093	\$16,240		\$58,333
1919 MMAH Service Delivery (2019 Grant)	General	\$106,132			\$106,132
1910 Election Reserve	General	\$25,169			\$25,169
1915 Municipal Council Grant Reserve	General General	\$57,050 \$7,198			\$57,050 \$7,198
1926 Millbrook Valley Trails (Donation) 1927 Infrastructure & Technology (IT) Reserve	General	\$0	\$13,854		\$13,854
1941 Legal Reserve	General	\$27,735	\$13,034		\$27,735
1972 Corporate Strategic Plan	CAO	\$25,000			\$25,000
1949 Contingency Reserve	General	\$160,860			\$160,860
1973 Parks & Facilities Equipment	P&F	\$15,000	\$169,000		\$184,000
1975 Millbrook Mural Fund (tsf from bank acct 2023)	P&F	\$0	\$445		\$445
1952 Fire Hall (Infrastructure) Reserve	Fire	\$1,051,573		(\$1,051,573)	\$0
1921 Fire Dept HWY Funds	Fire	\$62,930			\$62,930
1931 Fire Ground Hours	Fire	\$11,204			\$11,204
1932 Fire Training Reserve (Special Rescue)	Fire	\$30,430	\$10,000	(\$5,247)	\$35,183
1933 Superior Tank Shuttle Res - Fire	Fire	\$20,385			\$20,385
1934 Emergency Equipment	Fire	\$1,465,699	\$605,568	(\$625,072)	\$1,446,195
1923 Official Plan	Planning	\$145,472	#FO.000		\$145,472 \$404,347
1924 Zoning By-law Update 1976 Heritage Conservation District Plan (Millbrook)	Planning Planning	\$51,347 \$0	\$50,000 \$15,000		\$101,347 \$15,000
1936 Fill Mgmt (Site Alt By-Law)	Roads	\$26,026	\$15,000		\$26,026
1920 Millbrook Landfill	Roads	\$34,159		(\$8,200)	\$25,959
1970 Pits & Quarries	Roads	\$34,783		(+=,===)	\$34,783
1937 Winter Control	Roads	\$11,271			\$11,271
1971 Public Works Equipment	Roads	\$250,000	\$808,000	(\$1,058,000)	\$0
1940 Source Water Protection	W&WW	\$20,219			\$20,219
Total Designated Reserves	_	\$24,450,073	\$8,497,985	(\$6,049,175)	\$ 27,026,366
Obligatory Reserves		*			
1974 Ontario Community Infrastructure Fund (OCIF)	Roads	\$545,886	\$446,220	(\$511,621)	\$480,484
1908 Canada Community Building Fund (FedGasTax) 1909 Parkland (Cash In Lieu) Reserve	Roads	\$421,580	\$304,215	(\$267,446)	\$458,348
Total Obligatory Reserves	ECD -	\$335,125 \$4 202 500	\$16,713	(6770.007)	\$351,838
Total Reserves & Reserve Funds	-	\$1,302,590 \$25,752,663	\$767,148	(\$779,067)	\$1,290,671 \$28,317,036
Total Neserves & Neserve Fullus	-	φ23,732,003	\$9,265,133	(\$6,828,243)	φ20,317,030
Development Charges					
<u>Development Charges - Cavan Monaghan By-Law</u>					
1960 DCRF - Water Services	W&WW	\$258,515		(\$546,022)	(\$287,507)
1961 DCRF - Wastewater Services	W&WW	\$59,110		(\$394,341)	(\$335,230)
1962 DCRF - Stormwater Management Services	W&WW	\$5,537	\$134	\$0	\$5,671 (\$2,422,046)
1963 DCRF - Roads and Related	Roads	(\$212,029) \$550,446	\$60,808	(\$2,272,725)	(\$2,423,946)
1964 DCRF - Fire Protection Services	Fire	\$550,446 \$40,127	\$23,416	(\$677,991)	(\$104,128) \$41,628
1965 DCRF - Police Services	General	\$40,127 \$326,241	\$1,500	\$0 (\$5,000)	\$41,628 \$342,154
1966 DCRF - Library 1967 DCRF - Parks Reserve Fund	Library ECD	\$326,241 (\$2,915,502)	\$20,913 \$36,113	(\$5,000) (\$100,880)	\$342,154 (\$2,980,269)
1969 DCRF - Administration (Studies)	General	\$127,669	\$36,113	(\$100,880)	\$79,005
Total Development Charges	-	(\$1,759,885)	\$147,553	(\$4,050,291)	(\$5,662,623)
Total Bottolopillone ondigoo	-	(4.,700,000)	ψ141,000	(₩4,000,201)	(40,002,020)
TOTAL Reserves & Development Charges	-	\$23,992,778	\$9,412,686	(\$10,878,534)	\$22,654,414
	-	,,	, ,	(, -,-,-,-,-,	, ,,



988 County Road 10 Millbrook, Ontario LOA 1G0 Tel: (705) 932-2929 Fax: (705) 932-3458

Email: services@cavanmonaghan.net

www.cavanmonaghan.net

2025 Budget Timetable

Action	Deadlines
Capital Budget Forecast & Template: Finance to provide 10 year Capital Plan and templates to Management for completion. Operating Budget Report & Working Papers: Finance to provide Operating Budget working papers to Management, Library Board and BIA for completion.	July 31, 2024
Completed 2025 Capital Budget & updated 10 year Capital Plan: The Budget and 10 year updated Capital Plan to be submitted to the Director of Finance, from each Manager, by the deadline. This shall include consideration of Master Plans, Studies, Development Charges, Policies, Current Asset Replacement Policy, By-Laws and the Asset Management Plan. Completed 2025 Operating Budget & worksheets: Budget to be submitted to the Director of Finance, from each Manager, by the deadline. The Operating budget includes both the Budget Report containing proposed budget values and working papers which are to be forwarded to Director of Finance by each Manager by the deadline. The working papers include details of contracted services, vehicle maintenance, staffing compliments, employee training/conferences, etc.	September 16, 2024
CAO & Director of Finance Internal Review of Capital and Operating Budgets submitted by: Management, Library Board and BIA. (Meetings will be scheduled upon request and/or if needed for further information/clarification)	October 1, 2024 to October 15, 2024
CAO, Director of Finance review with Mayor the Capital and Operating Budgets Meetings may be scheduled if needed for further information/clarification	October 16, 2024 to October 31, 2024

Appendix "A"

	Appendix A
1st Draft Budget Delegation to Council from Committees and Boards: All committees or boards must have held at least one public meeting of its members for discussion and approval of the proposed budget prior to making a budget request to Council. Library Board budget presentation request to Council BIA Board budget delegation request to Council Advisory Committee's budget delegation requests to Council	Special Budget Meeting Thursday November 21, 2024 9:00 a.m. – 3:00 p.m.
1st Draft Operating & Capital Budget (estimated)	
Presentation to Council:	
 1st Draft Operating, Capital and Water & Wastewater Budgets (Estimated Costs) presented to Council Updated 2025 Tax Rate summary based on estimated Current Value Assessment 2025 Tax Rate increase estimate presented to Council and value of investment in Capital and Operating Municipal Wage Grid Indexing, CPI index up to September 	
Council Review & Comment(s): Council review of the 1 st Draft Operating & Capital Budgets and provide comment(s) to the CAO and Director of Finance.	November 22, 2024 to December 8, 2024
Meetings with CAO & Director of Finance:	December 9, 2024 to
Council members may schedule a meeting for further clarification/review with the CAO & Director of Finance, upon request.	December 13, 2024
2 nd Draft Budget Delegation to Council from Committees	
and Boards:	Coord Dudget Meeting
□ 2 nd Draft Budget delegation and/or presentation, if requested	Special Budget Meeting Thursday January 9, 2025
2 nd Draft Operating & Capital Budget Presentation to Council:	1:00 p.m. – 3:00 p.m.
 Review of 2nd Draft Operating, Capital and Water & Wastewater Budgets, containing amendments from 1st draft budgets if applicable. 	
□ Review BIA & Library Requisitions	
☐ Evaluate affordability, service levels and needs	
□ The public are welcome to attend	
2025 Tax Rate Summary:	
Updated 2025 Tax Rate Summary based on MPAC released Total Current Value Assessment data (Dec. 10, 2024).	
2 nd Draft Operating & Capital Budget,	
for Public Comment:	Special Budget Meeting
 2nd Draft of the 2025 Operating, Capital and Water & Wastewater Budgets, as presented to Council, will be open for public comment 	(for Public Comment) Thursday January 9, 2025 @ 5:00 p.m.
☐ The public are welcome to attend and comment	
Final Operating & Capital Budget Meeting:	Regular Council Meeting (Final Budget Approval)
 Presentation and approval of the Municipal Operating and Capital Budgets and the Water & Wastewater Operating and Capital Budgets 	Monday January 27, 2025 @ 1:00 p.m.

The Township of Cavan Monaghan

By-law No. 2025-02

Being a by-law to confirm the proceedings of the special meeting of the Council of the Township of Cavan Monaghan held on the 9th day of January 2025 at 5:00 p.m.

Whereas the Municipal Act, 2001, S.O., 2001, c.25, S.5, S. 8 and S. 11 authorizes Council to pass by-laws;

Now Therefore the Council of the Township of Cavan Monaghan hereby enacts as follows:

- 1. That the actions of the Council at its special meeting held on the 9th day of January 2025 in respect to each recommendation and action by the Council, except where prior approval of the Ontario Land Tribunal or other statutory authority is required, are hereby adopted, ratified and confirmed.
- 2. That the Mayor and Clerk of the Township of Cavan Monaghan are hereby authorized and directed to do all things necessary to give effect to the actions or obtain approvals where required, to execute all documents as may be necessary, and the Clerk is hereby authorized and directed to affix the Corporate Seal to all such documents. Read a first, second and third time and passed this 9th day of January 2025 at 5:00 p.m.

Matthew Graham	Cindy Page
Mayor	Clerk